DIAMOND KOTE®

Building Products



PRODUCT GUIDE 2020SIDING DESIGNED WITH THE INSTALLER IN MIND

diamondkotesiding.com



TABLE OF CONTENTS

PRODUCT COMMON DESCRIPTION FOR:

SIDING	
6 in. Lap Siding - 3/8 in	04
8 in. Lap Siding - 3/8 in	
6 in. RigidStack™ Siding	06
8 in. RigidStack™ Siding	06
12 in. RigidStack™ Siding	
12 in. Vertical Siding	
16 in. Vertical Siding	
3 in. Batten Trim	
4x8 No Groove Panel - 3/8 in	10
4x9 No Groove Panel - 3/8 in	
4x10 No Groove Panel - 3/8 in	10
4x8 8 in. OC Grooved Panel - 3/8 in	12
4x9 8 in. OC Grooved Panel - 3/8 in	12
4x10 8 in. OC Grooved Panel - 3/8 in	12
4x8 8 in. OC Grooved Panel - 7/16 in	14
4x9 8 in. OC Grooved Panel - 7/16 in	14
4x10 8 in. OC Grooved Panel - 7/16 in	14
4x8 4 in. OC Grooved Panel - 7/16 in	
4x9 4 in. OC Grooved Panel - 7/16 in	
4x10 4 in. OC Grooved Panel - 7/16 in	16
7 in. RigidShake™ Staggered Edge	
7 in. RigidShake™ Straight Edge	
9 in. RigidShake™ Staggered Edge	
9 in. RigidShake [™] Straight Edge	
12 in. RigidShake™ Staggered Edge	
12 in. RigidShake™ Straight Edge	
12 in. Scallop - Historic Collection	
12 in. Octagon - Historic Collection	24
00011500	
CORNERS	0.0
4 in. Nail Fin Outside Corner - 10 ft	
6 in. Nail Fin Outside Corner - 10 ft	
4 in. Nail Fin Outside Corner - 16 ft	_
6 in. Nail Fin Outside Corner - 16 ft	
3 in. Nail Fin Inside Corner	28
TRIM	
4 in. Nail Fin Trim	
6 in. Nail Fin Trim	
Trim Clip	
5/4x2 in. Smart Trim	
5/4x3 in. Smart Trim	
5/4x4 in. Smart Trim	32

PRODUCT COMMON DESCRIPTION FOR:

5/4x6 in. Smart Trim	.34
5/4x8 in. Smart Trim	.34
5/4x10 in. Smart Trim	.34
5/4x12 in. Smart Trim	.36
4/4x2 in. Smart Trim	.36
4/4x4 in. Smart Trim	
4/4x6 in. Smart Trim	
4/4x8 in. Smart Trim	.38
4/4x10 in. Smart Trim	.40
4/4x12 in. Smart Trim	.40
4 in. Arch Trim	.42
6 in. Arch Trim	
4 in. Keystone	
6 in. Keystone	.44
TRIM ACCENTS	
TRIM ACCENTS	4.0
4x4 Pro-Post Wrap™	.46
4x6 Pro-Post Wrap™	
6x6 Pro-Post Wrap™	.46
SOFFIT	
6 in. Plowed Fascia	
8 in. Plowed Fascia	
4x8 No Groove Soffit	
10 ft. Soffit Channel	
12 in. Soffit Vented	
16 in. Soffit Vented	
24 in. Soffit Vented	
12 in. Soffit Solid	
and the second s	51
16 in. Soffit Solid	
16 in. Soffit Solid	
24 in. Soffit Solid	.54
24 in. Soffit Solid	.54 .56
PLASHING DIVERTER FLASHING	.54 .56 .56
FLASHING DIVERTER FLASHING Drip Cap Spacer Flashing Brick Ledge Flashing	.54 .56 .56
PLASHING DIVERTER FLASHING	.54 .56 .56
FLASHING DIVERTER FLASHING	.54 .56 .56 .58 .58
FLASHING DIVERTER FLASHING	.54 .56 .56 .58 .58

FASTENERS

SIDING ACCESSORIES

1-3/4 IN. RING SHANK HAND DRIVE	.74
2-1/2 in. Painted Nails	.74
Cortex Screws & Pluas for PVC	.74

6 IN. LAP SIDING - 3/8 IN.

Function: Textured Lap Siding

Part Description: 3/8X6 Precision Series Lap

ACTUAL DIMENSIONS

Exposure: Variable

Overlap:

Min 1 in. - Max 2 in. Pieces per square: 15.38 pc (1 in. Over Lap)

Length: 16 ft. Width: 5.84 in. Height: N/A

Min. Thickness: 0.315 in.

CONSTRUCTION

Substrate: Strand LP® SmartSide®

Finish: Diamond Kote®

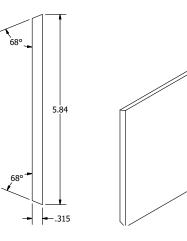
WEIGHT

Per Piece: 11.31 lbs. Per Bundle: 45.24 lbs. Per Pallet: 1900 lbs.

PACKAGING

Per Bundle: 4 Per Pallet: 168

DRAWINGS SHOW ACTUAL DIMENSIONS



8 IN. LAP SIDING - 3/8 IN.

Function: Textured Lap Siding

Part Description: 3/8X8 Precision Series Lap

ACTUAL DIMENSIONS

Exposure: Variable

Overlap:

Min 1 in. - Max 2 in.
Pieces per square:
10.90 pc (1 in. Over Lap)

Length: 16 ft. Width: 7.84 in. Height: N/A

Min. Thickness: 0.315 in.

CONSTRUCTION

Substrate: Strand LP® SmartSide®

Finish: Diamond Kote®

Other: N/A

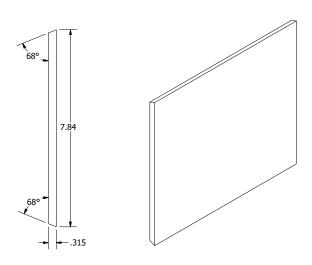
WEIGHT

Per Piece: 14.21 lbs. Per Bundle: 56.84 lbs. Per Pallet: 1989 lbs.

PACKAGING

Per Bundle: 4 Per Pallet: 140

DRAWINGS SHOW ACTUAL DIMENSIONS



PRODUCTS: LAP SIDING 3/8 INCH

SOLID COLORS	6 IN	8 IN
WHITE		
BISCUIT		
SAND		
OYSTER SHELL		
LIGHT GRAY		
CLAY		
PEWTER GREEN		
FRENCH GRAY		
PLATINUM		
TERRA BRONZE		
SEAL		
OLIVE		
PELICAN		
SMOKY ASH		
MOUNTAIN LAKE		
CINNABAR		
COFFEE		
CARIBOU		
MIDNIGHT		
GRAPHITE		
CLOVE		
BEIGE		
ONYX		
BEDROCK		
ELKHORN		
CANYON		
MAHOGANY		
GRIZZLY		
CHESTNUT		

6 IN. RIGIDSTACK™ SIDING

Function: Stackable Textured Lap Siding Part Description: 3/8X6 RigidStack

ACTUAL DIMENSIONS

Exposure: 4.75 in. Overlap: 1-1/8 in.

Pieces per square: 15.78

Length: 16 ft. Width: 5.84 in. Height: N/A

Min. Thickness: 0.315 in.

CONSTRUCTION

Substrate: Strand LP® SmartSide® Finish: Diamond Kote®

Other: Plastic

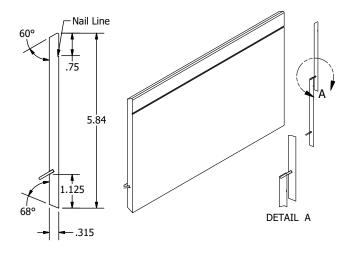
WEIGHT

Per Piece: 11.49 lbs. Per Bundle: 45.96 lbs. Per Pallet: 1930.32 lbs.

PACKAGING

Per Bundle: 4 Per Pallet: 168

DRAWINGS SHOW ACTUAL DIMENSIONS



8 IN. RIGIDSTACK™ SIDING

Function: Stackable Textured Lap Siding Part Description: 3/8X8 RigidStack

ACTUAL DIMENSIONS

Exposure: 6.75 in. Overlap: 1-1/8 in. Pieces per square: 11.11

Length: 16 ft. Width: 7.84 in. Height: N/A

Min. Thickness: 0.315 in.

CONSTRUCTION

Substrate: Strand LP® SmartSide®

Finish: Diamond Kote®

Other: Plastic

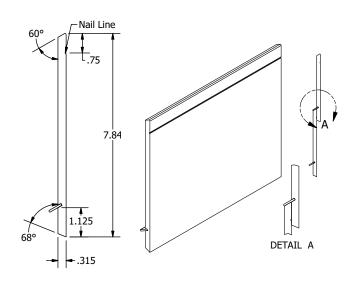
WEIGHT

Per Piece: 15.43 lbs. Per Bundle: 61.72 lbs. Per Pallet: 2160.2 lbs.

PACKAGING

Per Bundle: 4 Per Pallet: 140

DRAWINGS SHOW ACTUAL DIMENSIONS



12 IN. RIGIDSTACK™ SIDING

Function: Stackable Textured Lap Siding Part Description: 3/8X12 RigidStack

ACTUAL DIMENSIONS

Exposure: 10.75 in. Overlap: 1-1/8 in. Pieces per square: 6.97 Length: 16 ft.

Width: 11.84 in. Height: N/A

Min. Thickness: 0.315 in.

CONSTRUCTION

Substrate: Strand LP® SmartSide® Finish: Diamond Kote®

Other: Plastic

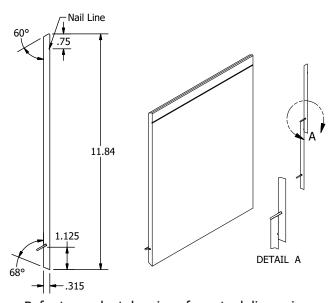
WEIGHT

Per Piece: 20.67 lbs. Per Bundle: 82.68 lbs. Per Pallet: 1736.28 lbs.

PACKAGING

Per Bundle: 4 Per Pallet: 84

DRAWINGS SHOW ACTUAL DIMENSIONS



PRODUCTS: RIGIDSTACK™ SIDING

SOLID COLORS	6 IN	8 IN	12 IN
WHITE			
BISCUIT			
SAND			
OYSTER SHELL			
LIGHT GRAY			
CLAY			
PEWTER GREEN			
FRENCH GRAY			
PLATINUM			
TERRA BRONZE			
SEAL			
OLIVE			
PELICAN			
SMOKY ASH			
MOUNTAIN LAKE			
CINNABAR			
COFFEE			
CARIBOU			
MIDNIGHT			
GRAPHITE			
CLOVE			
BEIGE			
ONYX			
BEDROCK			
ELKHORN			
CANYON			
MAHOGANY			
GRIZZLY			
CHESTNUT			

12 IN. VERTICAL SIDING

Function: Base panel for Vertical Board and Batten Part Description: 12 in.X16 ft. 3/8 in. Vertical Panel

ACTUAL DIMENSIONS

Exposure: 10-3/4 in. (Between Battens) Overlap: 2.5 in. Minimum

(On Batten Trim)

Pieces per square: 6.32 Length: 16 ft. Width: 11.84 in.

Height: N/A

Min. Thickness: 0.315 in.

CONSTRUCTION

Substrate: Strand LP® SmartSide®

Finish: Diamond Kote®

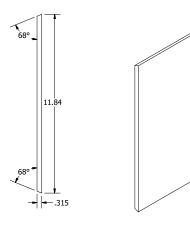
Other: N/A
WEIGHT

Per Piece: 20.67 lbs. Per Bundle: 81.4 lbs. Per Pallet: 1736 lbs.

PACKAGING

Per Bundle: 4 Per Pallet: 84

DRAWINGS SHOW ACTUAL DIMENSIONS



16 IN. VERTICAL SIDING

Function: Base panel for Vertical Board and Batten;

Or Board on board installations

Part Description: 16 in.X16 ft. 3/8 in. Vertical Panel

ACTUAL DIMENSIONS

Exposure: 13.25 in. (Between Battens) Overlap: 2.5 in. Minimum

(On Batten Trim)
Pieces per square: 4.68

Length: 16 ft. Width: 15.94 in. Height: N/A

Min. Thickness: 0.315 in.

CONSTRUCTION

Substrate: Strand LP® SmartSide®

Finish: Diamond Kote®

Other: N/A

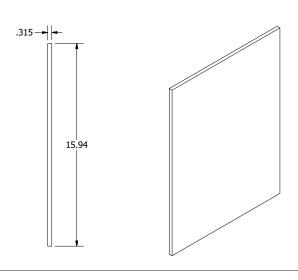
WEIGHT

Per Piece: 27.72 lbs. Per Bundle: 27.72 lbs. Per Pallet: 1830 lbs.

PACKAGING

Per Bundle: 1 Each Per Pallet: 66

DRAWINGS SHOW ACTUAL DIMENSIONS



3 IN. BATTEN TRIM

Function: Textured trim board used to accent any substrate Part Description: 19/32 in.X3X16 ft. Smart Trim Cedar

ACTUAL DIMENSIONS

Exposure: N/A Overlap: N/A

Pieces per square: N/A

Length: 16 ft. Width: 2.5 in. Height: N/A

Min. Thickness: 0.53 in.

CONSTRUCTION

Substrate: Strand LP® SmartSide®

Finish: Diamond Kote®

Other: N/A

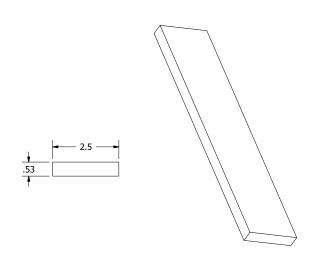
WEIGHT

Per Piece: 6.29 lbs. Per Bundle: 25.19 lbs. Per Pallet: 880.6 lbs.

PACKAGING

Per Bundle: 4 Per Pallet: 140

DRAWINGS SHOW ACTUAL DIMENSIONS



PRODUCTS: VERTICAL SIDING & BATTEN TRIM

	VERTICA	L SIDING	BATTEN TRIM
SOLID COLORS	12 IN	16 IN	3 IN
WHITE			
BISCUIT			
SAND			
OYSTER SHELL			
LIGHT GRAY			
CLAY			
PEWTER GREEN			
FRENCH GRAY			
PLATINUM			
TERRA BRONZE			
SEAL			
OLIVE			
PELICAN			
SMOKY ASH			
MOUNTAIN LAKE			
CINNABAR			
COFFEE			
CARIBOU			
MIDNIGHT			
GRAPHITE			
CLOVE			
BEIGE			
ONYX			
BEDROCK			
ELKHORN			
CANYON			
MAHOGANY			
GRIZZLY			
CHESTNUT			

4X8 NO GROOVE PANEL - 3/8 IN.

DRAWINGS SHOW ACTUAL DIMENSIONS

Function: Board & Patten Panel; Exterior Siding; Interior Accent Panel

Part Description: 4x8 3/8 in. NGSL Cedar Panel

ACTUAL DIMENSIONS

Exposure: 48 in. Overlap: 0.563 in.

Pieces per square: 3.125

Length: 96 in. Width: 48.563 in. Height: N/A

Min. Thickness: 0.315 in.

CONSTRUCTION

Substrate: Strand LP® SmartSide®

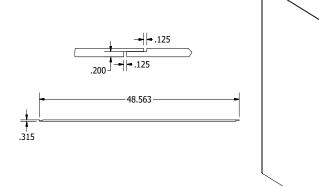
Finish: Diamond Kote®

Other: N/A
WEIGHT

Per Piece: 43.68 lbs. Per Bundle: N/A Per Pallet: 1966 lbs.

PACKAGING

Per Bundle: 1 Each Per Pallet: 45



4X9 NO GROOVE PANEL - 3/8 IN.

DRAWINGS SHOW ACTUAL DIMENSIONS

Function: Board & Patten Panel; Exterior Siding; Interior Accent Panel

Part Description: 4x9 3/8 in. NGSL Cedar Panel

ACTUAL DIMENSIONS

Exposure: 48 in.
Overlap: 0.563 in.
Pieces per square: 2.77

Length: 108 in. Width: 48.563 in. Height: N/A

Min. Thickness: 0.315 in.

CONSTRUCTION

Substrate: Strand LP® SmartSide®

Finish: Diamond Kote®

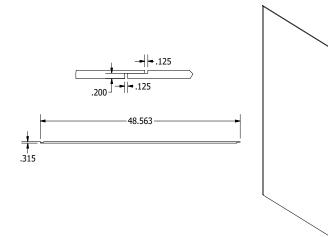
Other: N/A

WEIGHT

Per Piece: 46.71 lbs. Per Bundle: N/A Per Pallet: 2102 lbs.

PACKAGING

Per Bundle: 1 Each Per Pallet: 45



4X10 NO GROOVE PANEL - 3/8 IN.

DRAWINGS SHOW ACTUAL DIMENSIONS

Function: Board & Patten Panel; Exterior Siding; Interior Accent Panel

Part Description: 4x10 3/8 in. NGSL Cedar Panel

ACTUAL DIMENSIONS

Exposure: 48 in.
Overlap: 0.563 in.
Pieces per square: 2.5
Length: 120 in.
Width: 48.563 in.
Height: N/A

Min. Thickness: 0.315 in.

CONSTRUCTION

Substrate: Strand LP® SmartSide® Finish: Diamond Kote®

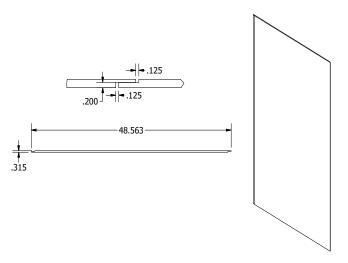
Other: N/A

WEIGHT

Per Piece: 51.28 lbs. Per Bundle: N/A Per Pallet: 2308 lbs.

PACKAGING

Per Bundle: 1 Each Per Pallet: 45



PRODUCTS: NO GROOVE PANEL 3/8 INCH

SOLID COLORS	4X8	4X9	4X10
WHITE			
BISCUIT			
SAND			
OYSTER SHELL			
LIGHT GRAY			
CLAY			
PEWTER GREEN			
FRENCH GRAY			
PLATINUM			
TERRA BRONZE			
SEAL			
OLIVE			
PELICAN			
SMOKY ASH			
MOUNTAIN LAKE			
CINNABAR			
COFFEE			
CARIBOU			
MIDNIGHT			
GRAPHITE			
CLOVE			
BEIGE			
ONYX			
BEDROCK			
ELKHORN			
CANYON			
MAHOGANY			
GRIZZLY			
CHESTNUT			



4X8 8 IN. OC GROOVED PANEL - 3/8 IN.

DRAWINGS SHOW ACTUAL DIMENSIONS

Function: Exterior Siding; Or Interior Accent Panel Part Description: 4X8 3/8 in. 8 in. OC Smart Pan Cedar

ACTUAL DIMENSIONS

Exposure: 48 in. Overlap: 0.563 in.

Pieces per square: 3.125

Length: 96 in. Width: 48.563 in. Height: N/A

Min. Thickness: 0.315 in.

CONSTRUCTION

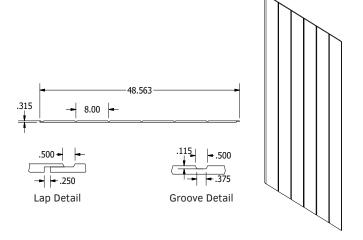
Substrate: Strand LP® SmartSide® Finish: Diamond Kote®

Other: N/A WEIGHT

Per Piece: 40.78 lbs. Per Bundle: N/A lbs. Per Pallet: 1835 lbs.

PACKAGING

Per Bundle: 1 Each Per Pallet: 45



4X9 8 IN. OC GROOVED PANEL - 3/8 IN.

Function: Exterior Siding; Or Interior Accent Panel Part Description: 4X9 3/8 in. 8 in. OC Smart Pan Cedar

ACTUAL DIMENSIONS

Exposure: 48 in. Overlap: 0.563 in. Pieces per square: 2.77 Length: 108 in.

Width: 48.563 in. Height: N/A

Min. Thickness: 0.315 in.

CONSTRUCTION

Substrate: Strand LP® SmartSide®

Finish: Diamond Kote®

Other: N/A

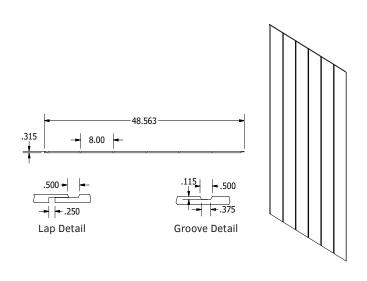
WEIGHT

Per Piece: 44.22 lbs. Per Bundle: N/A Per Pallet: 1990 lbs.

PACKAGING

Per Bundle: 1 Each Per Pallet: 45

DRAWINGS SHOW ACTUAL DIMENSIONS



4X10 8 IN. OC GROOVED PANEL - 3/8 IN.

Function: Exterior Siding; Or Interior Accent Panel Part Description: 4X10 3/8 in. 8 in. OC Smart Pan Cedar

ACTUAL DIMENSIONS

Exposure: 48 in. Overlap: 0.563 in. Pieces per square: 2.5 Length: 120 in. Width: 48.563 in. Height: N/A

Min. Thickness: 0.315 in.

CONSTRUCTION

Substrate: Strand LP® SmartSide® Finish: Diamond Kote®

Other: N/A

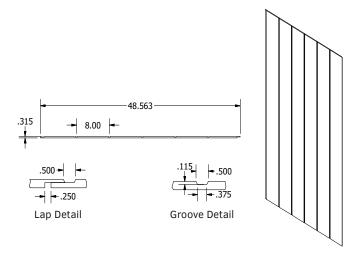
WEIGHT

Per Piece: 51 lbs. Per Bundle: N/A Per Pallet: 2295 lbs.

PACKAGING

Per Bundle: 1 Each Per Pallet: 45

DRAWINGS SHOW ACTUAL DIMENSIONS



PRODUCTS: 8 IN. OC GROOVED PANEL 3/8 INCH

SOLID COLORS	4X8	4X9	4X10
WHITE			
BISCUIT			
SAND			
OYSTER SHELL			
LIGHT GRAY			
CLAY			
PEWTER GREEN			
FRENCH GRAY			
PLATINUM			
TERRA BRONZE			
SEAL			
OLIVE			
PELICAN			
SMOKY ASH			
MOUNTAIN LAKE			
CINNABAR			
COFFEE			
CARIBOU			
MIDNIGHT			
GRAPHITE			
CLOVE			
BEIGE			
ONYX			
BEDROCK			
ELKHORN			
CANYON			
MAHOGANY			
GRIZZLY			
CHESTNUT			

4X8 8 IN. OC GROOVED PANEL - 7/16 IN.

DRAWINGS SHOW ACTUAL DIMENSIONS

Function: Exterior Siding; Or Interior Accent Panel

Part Description: 4X8 7/16 in. 8 in. OC Smart Pan Cedar

ACTUAL DIMENSIONS

Exposure: 48 in. Overlap: 0.563 in.

Pieces per square: 3.125

Length: 96 in. Width: 48.563 in. Height: N/A

Min. Thickness: 0.375 in.

CONSTRUCTION

Substrate: Strand LP® SmartSide®

Finish: Diamond Kote®

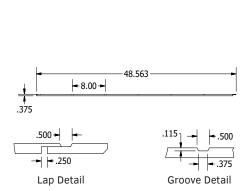
Other: N/A

WEIGHT

Per Piece: 45.38 lbs. Per Bundle: N/A Per Pallet: 1815.2 lbs.


PACKAGING

Per Bundle: 1 Each Per Pallet: 40



→ 8.00 **→**

→ | → .250 Lap Detail



4X9 8 IN. OC GROOVED PANEL - 7/16 IN.

Function: Exterior Siding; Or Interior Accent Panel

Part Description: 4X9 7/16 in. 8 in. OC Smart Pan Cedar

ACTUAL DIMENSIONS

Exposure: 48 in. Overlap: 0.563 in. Pieces per square: 2.77

Length: 108 in. Width: 48.563 in. Height: N/A

Min. Thickness: 0.375 in.

CONSTRUCTION

Substrate: Strand LP® SmartSide®

Finish: Diamond Kote®

Other: N/A

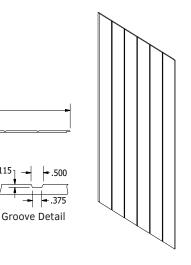
WEIGHT

Per Piece: 51.13 lbs. Per Bundle: N/A Per Pallet: 2045 lbs.

PACKAGING

Per Bundle: 1 Each Per Pallet: 40

DRAWINGS SHOW ACTUAL DIMENSIONS



4X10 8 IN. OC GROOVED PANEL - 7/16 IN.

DRAWINGS SHOW ACTUAL DIMENSIONS

Function: Exterior Siding; Or Interior Accent Panel

Part Description: 4X10 7/16 in. 8 in. OC Smart Pan Cedar

ACTUAL DIMENSIONS

Exposure: 48 in. Overlap: 0.563 in. Pieces per square: 2.5 Length: 120 in. Width: 48.563 in.

Height: N/A

Min. Thickness: 0.375 in.

CONSTRUCTION

Substrate: Strand LP® SmartSide® Finish: Diamond Kote®

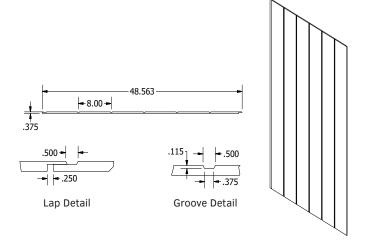
Other: N/A

WEIGHT

Per Piece: 56.93 lbs. Per Bundle: N/A Per Pallet: 2277.2 lbs.

PACKAGING

Per Bundle: 1 Each Per Pallet: 40



PRODUCTS: 8 IN. OC GROOVED PANEL 7/16 INCH

SOLID COLORS	4X8	4X9	4X10
WHITE			
BISCUIT			
SAND			
OYSTER SHELL			
LIGHT GRAY			
CLAY			
PEWTER GREEN			
FRENCH GRAY			
PLATINUM			
TERRA BRONZE			
SEAL			
OLIVE			
PELICAN			
SMOKY ASH			
MOUNTAIN LAKE			
CINNABAR			
COFFEE			
CARIBOU			
MIDNIGHT			
GRAPHITE			
CLOVE			
BEIGE			
ONYX			
BEDROCK			
ELKHORN			
CANYON			
MAHOGANY			
GRIZZLY			
CHESTNUT			

4X8 4 IN. OC GROOVED PANEL - 7/16 IN.

DRAWINGS SHOW ACTUAL DIMENSIONS

Function: Exterior Siding; Or Interior Accent Panel

Part Description: 4X8 7/16 in. 4 in. OC Smart Pan Cedar

ACTUAL DIMENSIONS

Exposure: 48 in. Overlap: 0.563 in. Pieces per square: 3.125

Length: 96 in.

Width: 48.563 in. Height: N/A

Min. Thickness: 0.375 in.

CONSTRUCTION

Substrate: Strand LP® SmartSide® Finish: Diamond Kote®

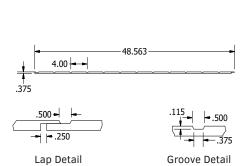
Other: N/A


WEIGHT

Per Piece: 46.67 lbs. Per Bundle: N/A Per Pallet: 1867 lbs.

PACKAGING

Per Bundle: 1 Each Per Pallet: 40





4X9 4 IN. OC GROOVED PANEL - 7/16 IN.

Function: Exterior Siding; Or Interior Accent Panel

Part Description: 4X9 7/16 in. 4 in. OC Smart Pan Cedar

ACTUAL DIMENSIONS

Exposure: 48 in. Overlap: 0.563 in. Pieces per square: 2.77 Length: 108 in.

Width: 48.563 in. Height: N/A

Height: N/A

Min. Thickness: 0.375 in.

CONSTRUCTION

Substrate: Strand LP® SmartSide®

Finish: Diamond Kote®

Other: N/A

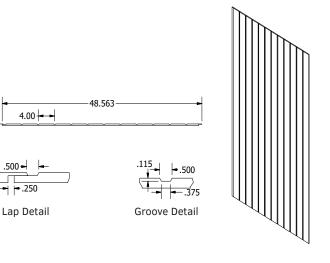
WEIGHT

Per Piece: 51.67 lbs. Per Bundle: N/A Per Pallet: 2067 lbs.

PACKAGING

Per Bundle: 1 Each Per Pallet: 40

DRAWINGS SHOW ACTUAL DIMENSIONS



4X10 4 IN. OC GROOVED PANEL - 7/16 IN.

DRAWINGS SHOW ACTUAL DIMENSIONS

Function: Exterior Siding; Or Interior Accent Panel

Part Description: 4X10 7/16 in. 4 in. OC Smart Pan Cedar

ACTUAL DIMENSIONS

Exposure: 48 in. Overlap: 0.563 in. Pieces per square: 2.5 Length: 120 in. Width: 48.563 in.

Min. Thickness: 0.375 in.

Height: N/A

CONSTRUCTION

Substrate: LP® SmartSide® Finish: Diamond Kote®

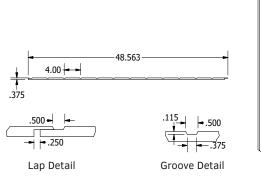
Other: N/A


WEIGHT

Per Piece: 56.93 lbs. Per Bundle: N/A Per Pallet: 2277 lbs.

PACKAGING

Per Bundle: 1 Each Per Pallet: 40





PRODUCTS: 4 IN. OC GROOVED PANEL 7/16 INCH

SOLID COLORS	4X8	4X9	4X10
WHITE			
BISCUIT			
SAND			
OYSTER SHELL			
LIGHT GRAY			
CLAY			
PEWTER GREEN			
FRENCH GRAY			
PLATINUM			
TERRA BRONZE			
SEAL			
OLIVE			
PELICAN			
SMOKY ASH			
MOUNTAIN LAKE			
CINNABAR			
COFFEE			
CARIBOU			
MIDNIGHT			
GRAPHITE			
CLOVE			
BEIGE			
ONYX			
BEDROCK			
ELKHORN			
CANYON			
MAHOGANY			
GRIZZLY			
CHESTNUT			

7 IN. RIGIDSHAKE™ STAGGERED EDGE

Function: Textured Shake Siding

Part Description: RS 7" Stag Shake Ced 7x48

ACTUAL DIMENSIONS

Exposure: 4.875 in. Overlap: 2.125 in.

Pieces per square: 61.53

Length: 48 in. Width: 7 in. Height: N/A

Min. Thickness: 0.315 in.

CONSTRUCTION

Substrate: Strand LP® SmartSide® Finish: Diamond Kote®

Other: Plastic

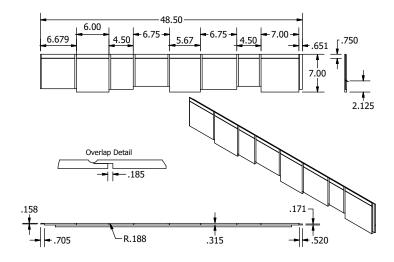
WEIGHT

Per Piece: 3.15 lbs. Per Bundle: 12.6 lbs. Per Pallet: 756 lbs.

PACKAGING

Per Carton: 4 Per Pallet: 240

DRAWINGS SHOW ACTUAL DIMENSIONS



7 IN. RIGIDSHAKE™ STRAIGHT EDGE

Function: Textured Shake Siding

Part Description: RS 7" Strt Shake Ced 7x48

ACTUAL DIMENSIONS

Exposure: 4.875 in. Overlap: 2.125 in.

Pieces per square: 61.53

Length: 48 in. Width: 7 in. Height: N/A

Min. Thickness: 0.315 in.

CONSTRUCTION

Substrate: Strand LP® SmartSide®

Finish: Diamond Kote®

Other: Plastic

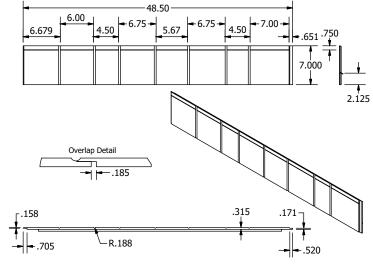
WEIGHT

Per Piece: 3.52 lbs. Per Bundle: 14.08 lbs. Per Pallet: 844.8 lbs.

PACKAGING

Per Carton: 4 Per Pallet: 240

DRAWINGS SHOW ACTUAL DIMENSIONS



PRODUCTS: 7 INCH RIGIDSHAKE™

SOLID COLORS	STAGGERED EDGE	STRAIGHT EDGE
WHITE		
BISCUIT		
SAND		
OYSTER SHELL		
LIGHT GRAY		
CLAY		
PEWTER GREEN		
FRENCH GRAY		
PLATINUM		
TERRA BRONZE		
SEAL		
OLIVE		
PELICAN		
SMOKY ASH		
MOUNTAIN LAKE		
CINNABAR		
COFFEE		
CARIBOU		
MIDNIGHT		
GRAPHITE		
CLOVE		
BEIGE		
ONYX		
BEDROCK		
ELKHORN		
CANYON		
MAHOGANY		
GRIZZLY		
CHESTNUT		

9 IN. RIGIDSHAKE™ STAGGERED EDGE

Function: Textured Shake Siding

Part Description: RS 9" Stag Shake Ced 9x48

ACTUAL DIMENSIONS

Exposure: 6.875 in. Overlap: 2.125 in.

Pieces per square: 43.63

Length: 48 in. Width: 9 in. Height: N/A

Min. Thickness: 0.315 in.

CONSTRUCTION

Substrate: Strand LP® SmartSide®

Finish: Diamond Kote®

Other: Plastic

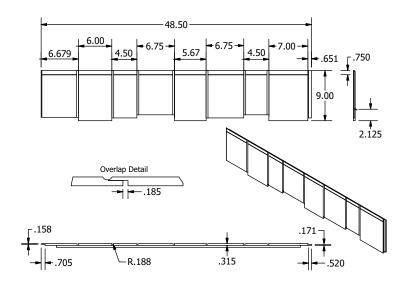
WEIGHT

Per Piece: 4 lbs. Per Bundle: 16 lbs. Per Pallet: 768 lbs.

PACKAGING

Per Carton: 4 Per Pallet: 192

DRAWINGS SHOW ACTUAL DIMENSIONS



9 IN. RIGIDSHAKE™ STRAIGHT EDGE

Function: Textured Shake Siding

Part Description: RS 9" Strt Shake WSS Ced 9x48

ACTUAL DIMENSIONS

Exposure: 6.875 in. Overlap: 2.125 in. Pieces per square: 43.63

Length: 48 in. Width: 9 in. Height: N/A

Min. Thickness: 0.315 in.

CONSTRUCTION

Substrate: Strand LP® SmartSide® Finish: Diamond Kote®

all Bl .:

Other: Plastic

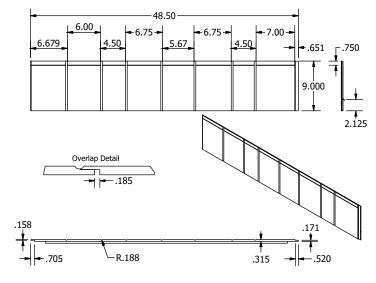
WEIGHT

Per Piece: 4.51 lbs. Per Bundle: 18.04 lbs. Per Pallet: 865.92 lbs.

PACKAGING

Per Carton: 4 Per Pallet: 192

DRAWINGS SHOW ACTUAL DIMENSIONS



PRODUCTS: 9 INCH RIGIDSHAKE™

SOLID COLORS	STAGGERED EDGE	STRAIGHT EDGE
WHITE		
BISCUIT		
SAND		
OYSTER SHELL		
LIGHT GRAY		
CLAY		
PEWTER GREEN		
FRENCH GRAY		
PLATINUM		
TERRA BRONZE		
SEAL		
OLIVE		
PELICAN		
SMOKY ASH		
MOUNTAIN LAKE		
CINNABAR		
COFFEE		
CARIBOU		
MIDNIGHT		
GRAPHITE		
CLOVE		
BEIGE		
ONYX		
BEDROCK		
ELKHORN		
CANYON		
MAHOGANY		
GRIZZLY		
CHESTNUT		

12 IN. RIGIDSHAKE™ STAGGERED EDGE

Function: Textured Shake Siding

Part Description: RS 12" Stag Shake Ced 12x48

ACTUAL DIMENSIONS

Exposure: 9.625 in. Overlap: 2.125 in.

Pieces per square: 31.16

Length: 48 in. Width: 11.77 in. Height: N/A

Min. Thickness: 0.315 in.

CONSTRUCTION

Substrate: Strand LP® SmartSide® Finish: Diamond Kote®

Other: Plastic

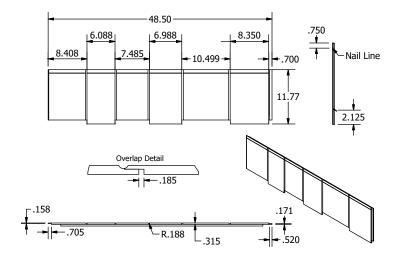
WEIGHT

Per Piece: 4.4 lbs. Per Bundle: 21 lbs. Per Pallet: 634 lbs.

PACKAGING

Per Carton: 4 Per Pallet: 144

DRAWINGS SHOW ACTUAL DIMENSIONS



12 IN. RIGIDSHAKE™ STRAIGHT EDGE

Function: Textured Shake Siding

Part Description: RS 12" Strt Shake Ced 12x48

ACTUAL DIMENSIONS

Exposure: 9.625 in. Overlap: 2.125 in.

Pieces per square: 31.16

Length: 48 in. Width: 11.77 in. Height: N/A

Min. Thickness: 0.315 in.

CONSTRUCTION

Substrate: Strand LP® SmartSide®

Finish: Diamond Kote®

Other: Plastic

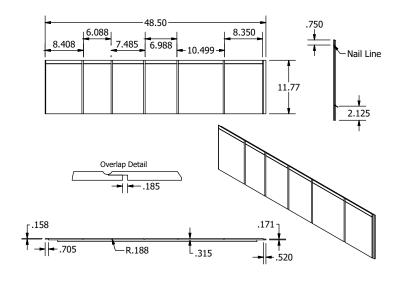
WEIGHT

Per Piece: 4.8 lbs. Per Bundle: 22 lbs. Per Pallet: 691 lbs.

PACKAGING

Per Carton: 4 Per Pallet: 144

DRAWINGS SHOW ACTUAL DIMENSIONS



PRODUCTS: 12 INCH RIGIDSHAKE™

SOLID COLORS	STAGGERED EDGE	STRAIGHT EDGE
WHITE		
BISCUIT		
SAND		
OYSTER SHELL		
LIGHT GRAY		
CLAY		
PEWTER GREEN		
FRENCH GRAY		
PLATINUM		
TERRA BRONZE		
SEAL		
OLIVE		
PELICAN		
SMOKY ASH		
MOUNTAIN LAKE		
CINNABAR		
COFFEE		
CARIBOU		
MIDNIGHT		
GRAPHITE		
CLOVE		
BEIGE		
ONYX		
BEDROCK		
ELKHORN		
CANYON		
MAHOGANY		
GRIZZLY		
CHESTNUT		

12 IN. SCALLOP - HISTORIC COLLECTION

Function: Textured Shape Siding

Part Description: Scallop

ACTUAL DIMENSIONS

Exposure: 7.75 in. Overlap: 4 in.

Pieces per square: 39

Length: 48 in. Width: 11.77 in. Height: N/A

Min. Thickness: 0.315 in.

CONSTRUCTION

Substrate: Strand LP® SmartSide®

Finish: Diamond Kote®

Other: N/A

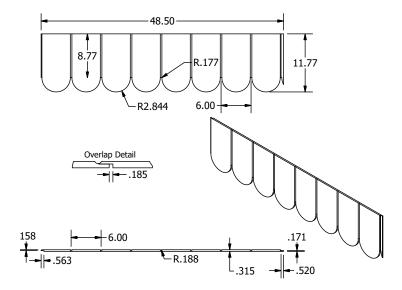
WEIGHT

Per Piece: 4.6 lbs. Per Bundle: 21.8 lbs. Per Pallet: 662 lbs.

PACKAGING

Per Bundle: 4 Per Pallet: 144

DRAWINGS SHOW ACTUAL DIMENSIONS



12 IN. OCTAGON - HISTORIC COLLECTION

Function: Textured Shape Siding Part Description: Octagon

ACTUAL DIMENSIONS

Exposure: 9.625 in. Overlap: 2.125 in. Pieces per square: 31.16

Length: 48 in. Width: 11.77 in. Height: N/A

Min. Thickness: 0.315 in.

CONSTRUCTION

Substrate: Strand LP® SmartSide® Finish: Diamond Kote®

Other: N/A

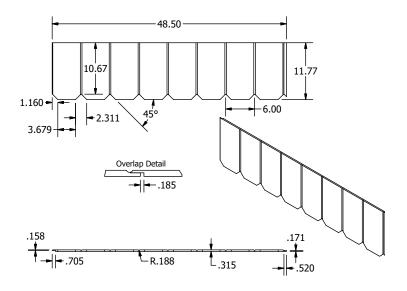
WEIGHT

Per Piece: 4.8 lbs. Per Bundle: 22 lbs. Per Pallet: 691 lbs.

PACKAGING

Per Bundle: 4 Per Pallet: 144

DRAWINGS SHOW ACTUAL DIMENSIONS



PRODUCTS: 12 INCH SCALLOP & OCTAGON

SOLID COLORS	SCALLOP	OCTAGON
WHITE		
BISCUIT		
SAND		
OYSTER SHELL		
LIGHT GRAY		
CLAY		
PEWTER GREEN		
FRENCH GRAY		
PLATINUM		
TERRA BRONZE		
SEAL		
OLIVE		
PELICAN		
SMOKY ASH		
MOUNTAIN LAKE		
CINNABAR		
COFFEE		
CARIBOU		
MIDNIGHT		
GRAPHITE		
CLOVE		
BEIGE		
ONYX		
BEDROCK		
ELKHORN		
CANYON		
MAHOGANY		
GRIZZLY		
CHESTNUT		

4 IN. NAIL FIN OUTSIDE CORNER - 10 FT

Function: One piece design used to trim the outside corners; Part of the exterior siding system

Part Description: 5/4X4X10 OSC LP Ced W/Nail Fin

ACTUAL DIMENSIONS

Exposure: 3.5 in. Overlap: N/A

Pieces per square: N/A Length: 120 in.

Width: 3.5 in. Height: N/A

Min. Thickness: 0.91 in.

CONSTRUCTION

Substrate: Strand LP® SmartSide® Finish: Diamond Kote®

Other: Plastic

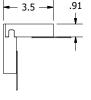
WEIGHT

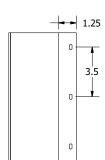
Per Piece: 19.67 lbs. Per Bundle: 19.67 lbs. Per Pallet: 590.1 lbs.

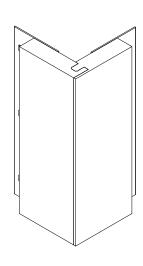
PACKAGING

Per Bundle: 1 Per Pallet: 30

DRAWINGS SHOW ACTUAL DIMENSIONS







6 IN. NAIL FIN OUTSIDE CORNER - 10 FT

Function: One piece design used to trim the outside corners; Part of the exterior siding system

Part Description: 5/4X6X10 OSC LP Ced W/Nail Fin

ACTUAL DIMENSIONS

Exposure: 5.5 in. Overlap: N/A

Pieces per square: N/A

Length: 120 Width: 5.5 in. Height: N/A

Min. Thickness: 0.91 in.

CONSTRUCTION

Substrate: Strand LP® SmartSide® Finish: Diamond Kote®

Other: Plastic

Other: I last

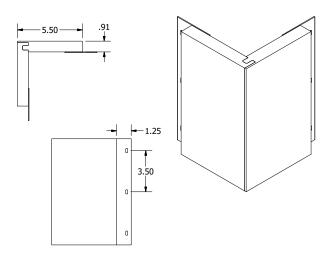
WEIGHT

Per Piece: 32 lbs. Per Bundle: 32 lbs. Per Pallet: 480 lbs.

PACKAGING

Per Bundle: 1 Per Pallet: 15

DRAWINGS SHOW ACTUAL DIMENSIONS



PRODUCTS: NAIL FIN OUTSIDE CORNER - 10 FT

SOLID COLORS	4 INCH	6 INCH
WHITE		
BISCUIT		
SAND		
OYSTER SHELL		
LIGHT GRAY		
CLAY		
PEWTER GREEN		
FRENCH GRAY		
PLATINUM		
TERRA BRONZE		
SEAL		
OLIVE		
PELICAN		
SMOKY ASH		
MOUNTAIN LAKE		
CINNABAR		
COFFEE		
CARIBOU		
MIDNIGHT		
GRAPHITE		
CLOVE		
BEIGE		
ONYX		
BEDROCK		
ELKHORN		
CANYON		
MAHOGANY		
GRIZZLY		
CHESTNUT		

4 IN. NAIL FIN OUTSIDE CORNER - 16 FT

DRAWINGS SHOW ACTUAL DIMENSIONS

Function: One piece design used to trim the outside corners; Part of the exterior siding system

Part Description: 5/4X4X16 OSC LP Ced W/Nail Fin

ACTUAL DIMENSIONS

Exposure: 3.5 in. Overlap: N/A

Pieces per square: N/A

Length: 192 in. Width: 3.5 in. Height: N/A

Min. Thickness: 0.91 in.

CONSTRUCTION

Substrate: Strand LP® SmartSide®

Finish: Diamond Kote®

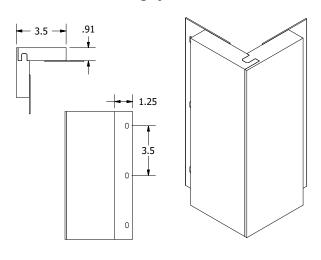
Other: Plastic

WEIGHT

Per Piece: 31.47 lbs. Per Bundle: 31.47 lbs. Per Pallet: 944.1 lbs.

PACKAGING

Per Bundle: 1 Per Pallet: 30



6 IN. NAIL FIN OUTSIDE CORNER - 16 FT

DRAWINGS SHOW ACTUAL DIMENSIONS

Function: One piece design used to trim the outside corners; Part of the exterior siding system

Part Description: 5/4X6X16 OSC LP Ced W/Nail Fin

ACTUAL DIMENSIONS

Exposure: 5.5 in. Overlap: N/A

Pieces per square: N/A

Length: 192 in. Width: 5.5 in. Height: N/A

Min. Thickness: 0.91 in.

CONSTRUCTION

Substrate: Strand LP® SmartSide®

Finish: Diamond Kote®

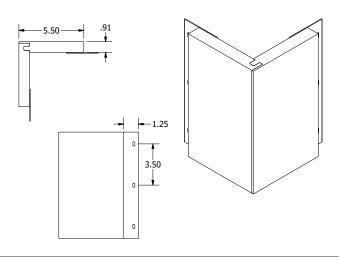
Other: Plastic

WEIGHT

Per Piece: 52 lbs. Per Bundle: 52 lbs. Per Pallet: 780 lbs.

PACKAGING

Per Bundle: 1 Per Pallet: 15



3 IN. NAIL FIN INSIDE CORNER - 10 FT

DRAWINGS SHOW ACTUAL DIMENSIONS

 $\label{prop:condition} \textbf{Function: One piece design used to trim the outside corners; Part of the exterior siding system}$

Part Description: 5/4X3X10 ISC Ced Nail Fin

ACTUAL DIMENSIONS

Exposure: 1.50 in. X 1.50 in.

Overlap: N/A
Pieces per square: N/A

Length: 120 in. Width: 2.41 in. Height: N/A

Min. Thickness: 0.91 in.

CONSTRUCTION

Substrate: Strand LP® SmartSide®

Finish: Diamond Kote®

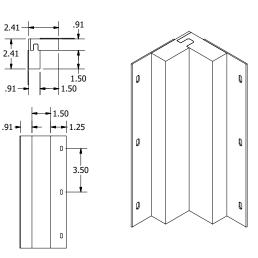
Other: Plastic

WEIGHT

Per Piece: 16 lbs. Per Bundle: 16 lbs. Per Pallet: 400 lbs.

PACKAGING

Per Bundle: 1 Per Pallet: 25



28 | Diamond Kote® Product Guide

All sizes and product descriptions are listed as nominal dimensions. Refer to product drawings for actual dimensions.

PRODUCTS: NAIL FIN OUTSIDE CORNER - 16 FT & NAIL FIN INSIDE CORNER - 10 FT

	OUTSIDE	INSIDE CORNER	
SOLID COLORS	4 INCH	6 INCH	3 INCH
WHITE			
BISCUIT			
SAND			
OYSTER SHELL			
LIGHT GRAY			
CLAY			
PEWTER GREEN			
FRENCH GRAY			
PLATINUM			
TERRA BRONZE			
SEAL			
OLIVE			
PELICAN			
SMOKY ASH			
MOUNTAIN LAKE			
CINNABAR			
COFFEE			
CARIBOU			
MIDNIGHT			
GRAPHITE			
CLOVE			
BEIGE			
ONYX			
BEDROCK			
ELKHORN			
CANYON			
MAHOGANY			
GRIZZLY			
CHESTNUT			

|--|

4 IN. NAIL FIN TRIM

DRAWINGS SHOW ACTUAL DIMENSIONS

Function: Trim boards used around windows, doors, and gable accents; Vertical terminations of siding

Part Description: 5/4X4X16 Trim Nail Fin

ACTUAL DIMENSIONS

Exposure: 3.5 in. Overlap: N/A

Pieces per square: N/A

Length: 192 in. Width: 3.5 in. Height: N/A

Min. Thickness: 0.91 in.

CONSTRUCTION

Substrate: Strand LP® SmartSide®

Finish: Diamond Kote®

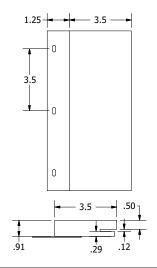
Other: Plastic


WEIGHT

Per Piece: 16.67 lbs. Per Bundle: 33.34 lbs. Per Pallet: 1500.3 lbs.

PACKAGING

Per Bundle: 2 Per Pallet: 90





6 IN. NAIL FIN TRIM

DRAWINGS SHOW ACTUAL DIMENSIONS

Function: Trim boards used around windows, doors, and gable accents; Vertical terminations of siding

Part Description: 5/4X6X16 Trim Nail Fin

ACTUAL DIMENSIONS

Exposure: 5.5 in. Overlap: N/A

Pieces per square: N/A

Length: 192 in. Width: 5.5 in. Height: N/A

Min. Thickness: 0.91 in.

CONSTRUCTION

Substrate: Strand LP® SmartSide®

Finish: Diamond Kote®

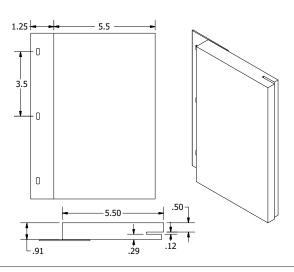
Other: Plastic

WEIGHT

Per Piece: 25.33 lbs. Per Bundle: 50.66 lbs. Per Pallet: 1520 lbs.

PACKAGING

Per Bundle: 2 Per Pallet: 60



DRAWINGS SHOW ACTUAL DIMENSIONS

TRIM CLIP

Function: Trim Clip mounts Nail Fin Trim to the wall

Part Description: Trim Clip 3/8 in.X 2 in. Alum 100/Bg 10Bg/Ct

ACTUAL DIMENSIONS

Exposure: N/A
Overlap: 0.75 in.
Pieces/Trim Board: 12
Length: 1.63 in.
Width: 0.38 in.
Height: 1.56 in.

Min. Thickness: 0.019 in.

CONSTRUCTION

Substrate: Aluminium Finish: Q800 Tufftech®

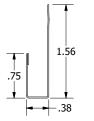
Other: N/A

WEIGHT

Per Piece: 0.0085 lbs. Per Bundle: 0.85 lbs. Per Pallet: 8.5 lbs.

PACKAGING

Per Bundle: 100 Per Pallet: N/A





PRODUCTS: NAIL FIN TRIM & TRIM CLIP

	NAIL FIN TRIM		TRIM CLIP
SOLID COLORS	4 INCH	6 INCH	3/8X2
WHITE			
BISCUIT			
SAND			
OYSTER SHELL			
LIGHT GRAY			
CLAY			
PEWTER GREEN			
FRENCH GRAY			
PLATINUM			
TERRA BRONZE			
SEAL			
OLIVE			
PELICAN			
SMOKY ASH			
MOUNTAIN LAKE			
CINNABAR			
COFFEE			
CARIBOU			
MIDNIGHT			
GRAPHITE			
CLOVE			
BEIGE			
ONYX			
BEDROCK			
ELKHORN			
CANYON			
MAHOGANY			
GRIZZLY			
CHESTNUT			

|--|

5/4 X 2 IN. SMART TRIM

Function: Textured trim board used to accent any substrate

Part Description: 5/4X2X16 ft. Smart Trim

ACTUAL DIMENSIONS

Exposure: N/A
Overlap: N/A

Pieces per square: N/A

Length: 192 in. Width: 1.5 in. Height: N/A

Min. Thickness: 0.91 in.

CONSTRUCTION

Substrate: Strand LP® SmartSide®

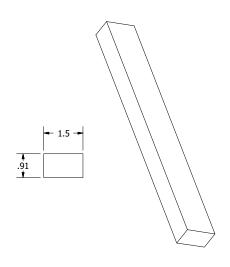
Finish: Diamond Kote® Other: N/A

WEIGHT

Per Piece: 6.52 lbs. Per Bundle: 13.04 lbs. Per Pallet: 1669.12 lbs.

PACKAGING
Per Bundle: 4
Per Pallet: 256

DRAWINGS SHOW ACTUAL DIMENSIONS



5/4 X 3 IN. SMART TRIM

Function: Textured trim board used to accent any substrate

Part Description: 5/4X3X16 ft. Smart Trim

ACTUAL DIMENSIONS

Exposure: N/A
Overlap: N/A

Pieces per square: N/A

Length: 192 in. Width: 2.5 in. Height: N/A

Min. Thickness: 0.91 in.

CONSTRUCTION

Substrate: Strand LP® SmartSide®

Finish: Diamond Kote®

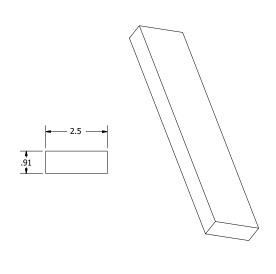
Other: N/A

WEIGHT

Per Piece: 12.03 lbs. Per Bundle: 12.03 lbs. Per Pallet: 1948.86 lbs.

PACKAGING
Per Bundle: 4
Per Pallet: 162

DRAWINGS SHOW ACTUAL DIMENSIONS



5/4 X 4 IN. SMART TRIM

Function: Textured trim board used to accent any substrate

Part Description: 5/4X4X16 ft. Smart Trim

ACTUAL DIMENSIONS

Exposure: N/A Overlap: N/A

Pieces per square: N/A

Length: 192 in. Width: 3.5 in. Height: N/A

Min. Thickness: 0.91 in.

CONSTRUCTION

Substrate: Strand LP® SmartSide® Finish: Diamond Kote®

Other: N/A

WEIGHT

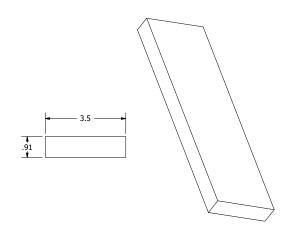
Per Piece: 15.17 lbs.

Per Bundle: 30.34 lbs. Per Pallet: 1820.4 lbs.

PACKAGING

Per Bundle: 2 Per Pallet: 120

DRAWINGS SHOW ACTUAL DIMENSIONS



PRODUCTS: SMART TRIM - 5/4 INCH

SOLID COLORS	2 INCH	3 INCH	4 INCH
WHITE			
BISCUIT			
SAND			
OYSTER SHELL			
LIGHT GRAY			
CLAY			
PEWTER GREEN			
FRENCH GRAY			
PLATINUM			
TERRA BRONZE			
SEAL			
OLIVE			
PELICAN			
SMOKY ASH			
MOUNTAIN LAKE			
CINNABAR			
COFFEE			
CARIBOU			
MIDNIGHT			
GRAPHITE			
CLOVE			
BEIGE			
ONYX			
BEDROCK			
ELKHORN			
CANYON			
MAHOGANY			
GRIZZLY			
CHESTNUT			

NOT AVAILABLE	PAINTED TEXTURE & SMOOTH	PAINTED TEXTURE

5/4 X 6 IN. SMART TRIM

Function: Textured trim board used to accent any substrate

Part Description: 5/4X6X16 ft. Smart Trim

ACTUAL DIMENSIONS

Exposure: N/A
Overlap: N/A

Pieces per square: N/A

Length: 192 in. Width: 5.5 in. Height: N/A

Min. Thickness: 0.91 in.

CONSTRUCTION

Substrate: Strand LP® SmartSide® Finish: Diamond Kote®

Other: N/A

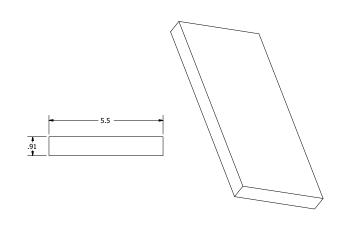
WEIGHT

Per Piece: 24.43 lbs. Per Bundle: 48.86 lbs. Per Pallet: 1710.1 lbs.

PACKAGING

Per Bundle: 2 Per Pallet: 70

DRAWINGS SHOW ACTUAL DIMENSIONS



5/4 X 8 IN. SMART TRIM

Function: Textured trim board used to accent any substrate

Part Description: 5/4X8X16 ft. Smart Trim

ACTUAL DIMENSIONS

Exposure: N/A Overlap: N/A

Pieces per square: N/A

Length: 192 in. Width: 7.21 in. Height: N/A

Min. Thickness: 0.91 in.

CONSTRUCTION

Substrate: Strand LP® SmartSide®

Finish: Diamond Kote®

Other: N/A

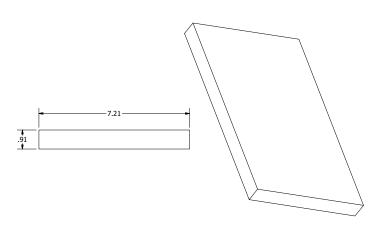
WEIGHT

Per Piece: 32 lbs. Per Bundle: 64 lbs. Per Pallet: 1920 lbs.

PACKAGING

Per Bundle: 2 Per Pallet: 60

DRAWINGS SHOW ACTUAL DIMENSIONS



5/4 X 10 IN. SMART TRIM

Function: Textured trim board used to accent any substrate

Part Description: 5/4X10X16 ft. Smart Trim

ACTUAL DIMENSIONS

Exposure: N/A
Overlap: N/A

Pieces per square: N/A

Length: 192 in. Width: 9.21 in. Height: N/A

Min. Thickness: 0.91 in.

CONSTRUCTION

Substrate: Strand LP® SmartSide® Finish: Diamond Kote®

Other: N/A

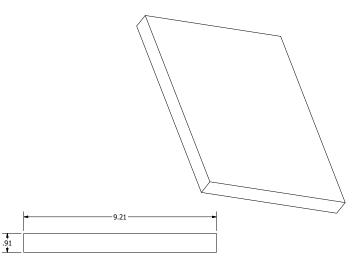
WEIGHT

Per Piece: 41 lbs. Per Bundle: 82 lbs. Per Pallet: 1640 lbs.

PACKAGING

Per Bundle: 2 Per Pallet: 40

DRAWINGS SHOW ACTUAL DIMENSIONS



PRODUCTS: SMART TRIM - 5/4 INCH

SOLID COLORS	6 INCH	8 INCH	10 INCH
WHITE			
BISCUIT			
SAND			
OYSTER SHELL			
LIGHT GRAY			
CLAY			
PEWTER GREEN			
FRENCH GRAY			
PLATINUM			
TERRA BRONZE			
SEAL			
OLIVE			
PELICAN			
SMOKY ASH			
MOUNTAIN LAKE			
CINNABAR			
COFFEE			
CARIBOU			
MIDNIGHT			
GRAPHITE			
CLOVE			
BEIGE			
ONYX			
BEDROCK			
ELKHORN			
CANYON			
MAHOGANY			
GRIZZLY			
CHESTNUT			

5/4 X 12 IN. SMART TRIM

Function: Textured trim board used to accent any substrate

Part Description: 5/4X12X16 ft. Smart Trim

ACTUAL DIMENSIONS

Exposure: N/A
Overlap: N/A

Pieces per square: N/A

Length: 192 in. Width: 11.21 in. Height: N/A

Min. Thickness: 0.91 in.

CONSTRUCTION

Substrate: Strand LP® SmartSide®

Finish: Diamond Kote®

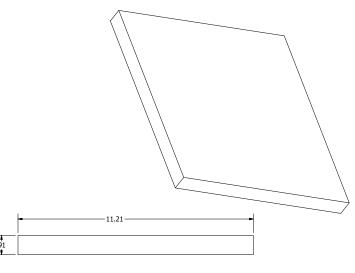
Other: N/A
WEIGHT

Per Piece: 48.75 lbs. Per Bundle: 97.5 lbs. Per Pallet: 1950 lbs.

PACKAGING

Per Bundle: 2 Per Pallet: 40

DRAWINGS SHOW ACTUAL DIMENSIONS



4/4 X 2 IN. SMART TRIM

Function: Textured trim board used to accent any substrate

Part Description: 4/4X2X16 ft. Smart Trim

ACTUAL DIMENSIONS

Exposure: N/A
Overlap: N/A

Pieces per square: N/A

Length: 192 in. Width: 1.5 in. Height: N/A

Min. Thickness: 0.625 in.

CONSTRUCTION

Substrate: Strand LP® SmartSide®

Finish: Diamond Kote®

Other: N/A

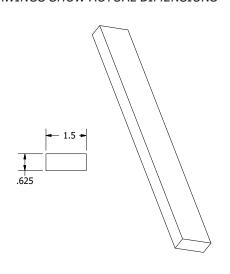
WEIGHT

Per Piece: 5.67 lbs. Per Bundle: 5.67 lbs. Per Pallet: 1451.52 lbs.

PACKAGING

Per Bundle: 4 Per Pallet: 256

DRAWINGS SHOW ACTUAL DIMENSIONS



4/4 X 3 IN. SMART TRIM

Function: Textured trim board used to accent any substrate

Part Description: 4/4X3X16 ft. Smart Trim

ACTUAL DIMENSIONS

Exposure: N/A Overlap: N/A

Pieces per square: N/A

Length: 192 in. Width: 2.5 in. Height: N/A

Min. Thickness: 0.625 in.

CONSTRUCTION

Substrate: Strand LP® SmartSide® Finish: Diamond Kote®

Other: N/A

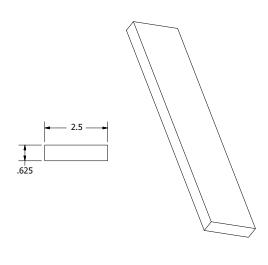
WEIGHT

Per Piece: 8.63 lbs. Per Bundle: 8.63 lbs. Per Pallet: 1398.06 lbs.

PACKAGING

Per Bundle: 4 Per Pallet: 162

DRAWINGS SHOW ACTUAL DIMENSIONS



PRODUCTS: SMART TRIM - 5/4 INCH & 4/4 INCH

	5/4 INCH	4/4	INCH
SOLID COLORS	12 INCH	2 INCH	3 INCH
WHITE			
BISCUIT			
SAND			
OYSTER SHELL			
LIGHT GRAY			
CLAY			
PEWTER GREEN			
FRENCH GRAY			
PLATINUM			
TERRA BRONZE			
SEAL			
OLIVE			
PELICAN			
SMOKY ASH			
MOUNTAIN LAKE			
CINNABAR			
COFFEE			
CARIBOU			
MIDNIGHT			
GRAPHITE			
CLOVE			
BEIGE			
ONYX			
BEDROCK			
ELKHORN			
CANYON			
MAHOGANY			
GRIZZLY			
CHESTNUT			

4/4 X 4 IN. SMART TRIM

Function: Textured trim board used to accent any substrate

Part Description: 4/4X4X16 ft. Smart Trim

ACTUAL DIMENSIONS

Exposure: N/A
Overlap: N/A

Pieces per square: N/A

Length: 192 in. Width: 3.5 in. Height: N/A

Min. Thickness: 0.625 in.

CONSTRUCTION

Substrate: Strand LP® SmartSide®

Finish: Diamond Kote® Other: N/A

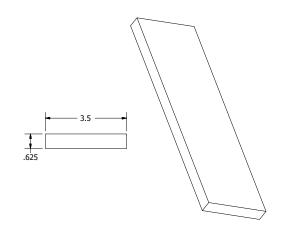
WEIGHT

Per Piece: 11.19 lbs. Per Bundle: 22.38 lbs. Per Pallet: 1342.8 lbs.

PACKAGING

Per Bundle: 2 Per Pallet: 120

DRAWINGS SHOW ACTUAL DIMENSIONS



4/4 X 6 IN. SMART TRIM

Function: Textured trim board used to accent any substrate

Part Description: 4/4X6X16 ft. Smart Trim

ACTUAL DIMENSIONS

Exposure: N/A Overlap: N/A

Pieces per square: N/A

Length: 192 in. Width: 5.5 in. Height: N/A

Min. Thickness: 0.625 in.

CONSTRUCTION

Substrate: Strand LP® SmartSide®

Finish: Diamond Kote®

Other: N/A

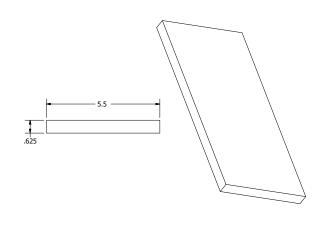
WEIGHT

Per Piece: 17.14 lbs. Per Bundle: 34.28 lbs. Per Pallet: 1199.8 lbs.

PACKAGING

Per Bundle: 2 Per Pallet: 70

DRAWINGS SHOW ACTUAL DIMENSIONS



4/4 X 8 IN. SMART TRIM

Function: Textured trim board used to accent any substrate

Part Description: 4/4X8X16 ft. Smart Trim

ACTUAL DIMENSIONS

Exposure: N/A Overlap: N/A

Pieces per square: N/A

Length: 192 in. Width: 7.21 in. Height: N/A

Min. Thickness: 0.625 in.

CONSTRUCTION

Substrate: Strand LP® SmartSide® Finish: Diamond Kote®

Other: N/A

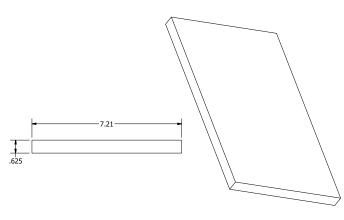
WEIGHT

Per Piece: 22.33 lbs. Per Bundle: 44.66 lbs. Per Pallet: 1339.8 lbs.

PACKAGING

Per Bundle: 2 Per Pallet: 60

DRAWINGS SHOW ACTUAL DIMENSIONS



38 | Diamond Kote® Product Guide

PRODUCTS: SMART TRIM - 4/4 INCH

SOLID COLORS	4 INCH	6 INCH	8 INCH
WHITE			
BISCUIT			
SAND			
OYSTER SHELL			
LIGHT GRAY			
CLAY			
PEWTER GREEN			
FRENCH GRAY			
PLATINUM			
TERRA BRONZE			
SEAL			
OLIVE			
PELICAN			
SMOKY ASH			
MOUNTAIN LAKE			
CINNABAR			
COFFEE			
CARIBOU			
MIDNIGHT			
GRAPHITE			
CLOVE			
BEIGE			
ONYX			
BEDROCK			
ELKHORN			
CANYON			
MAHOGANY			
GRIZZLY			
CHESTNUT			

4/4 X 10 IN. SMART TRIM

Function: Textured trim board used to accent any substrate

Part Description: 4/4X10X16 ft. Smart Trim

ACTUAL DIMENSIONS

Exposure: N/A Overlap: N/A

Pieces per square: N/A

Length: 192 in. Width: 9.21 in. Height: N/A

Min. Thickness: 0.625 in.

CONSTRUCTION

Substrate: Strand LP® SmartSide®

Finish: Diamond Kote®

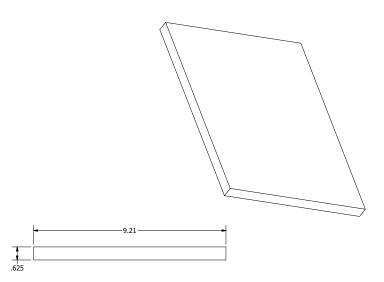
Other: N/A
WEIGHT

Per Piece: 29 lbs. Per Bundle: 58 lbs. Per Pallet: 1160 lbs.

PACKAGING

Per Bundle: 2 Per Pallet: 40

DRAWINGS SHOW ACTUAL DIMENSIONS



4/4 X 12 IN. SMART TRIM

Function: Textured trim board used to accent any substrate

Part Description: 4/4X12X16 ft. Smart Trim

ACTUAL DIMENSIONS

Exposure: N/A Overlap: N/A

Pieces per square: N/A

Length: 192 in. Width: 11.21 in. Height: N/A

Min. Thickness: 0.625 in.

CONSTRUCTION

Substrate: Strand LP® SmartSide®

Finish: Diamond Kote®

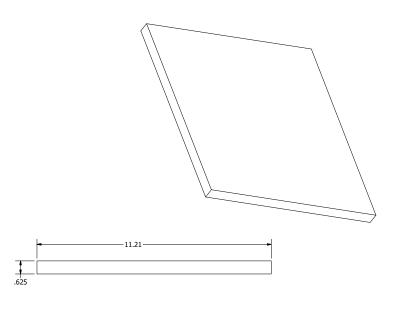
Other: N/A

WEIGHT

Per Piece: 34.5 lbs. Per Bundle: 69 lbs. Per Pallet: 1380 lbs.

PACKAGING

Per Bundle: 2 Per Pallet: 40



PRODUCTS: SMART TRIM - 4/4 INCH

SOLID COLORS	10 INCH	12 INCH
WHITE		
BISCUIT		
SAND		
OYSTER SHELL		
LIGHT GRAY		
CLAY		
PEWTER GREEN		
FRENCH GRAY		
PLATINUM		
TERRA BRONZE		
SEAL		
OLIVE		
PELICAN		
SMOKY ASH		
MOUNTAIN LAKE		
CINNABAR		
COFFEE		
CARIBOU		
MIDNIGHT		
GRAPHITE		
CLOVE		
BEIGE		
ONYX		
BEDROCK		
ELKHORN		
CANYON		
MAHOGANY		
GRIZZLY		
CHESTNUT		

4 IN. ARCH TRIM

Function: Premade trim for arched, elliptical or circular windows, doors or other openings

Part Description: 4 in. Arch Trim

ACTUAL DIMENSIONS

Exposure: N/A Overlap: N/A

Pieces per square: N/A Length: Variable Width: 3.5 in. Height: Variable Min. Thickness: 0.91 in.

CONSTRUCTION

Substrate: Strand LP® SmartSide® Finish: Diamond Kote®

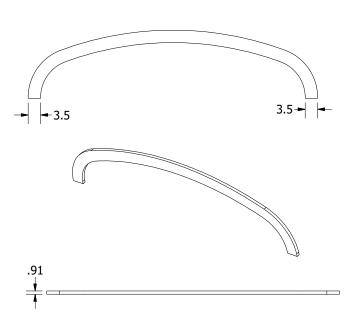
Other: N/A WEIGHT

Per Piece: Variable 0.95 Lbs / Lineal Foot Per Bundle: N/A Per Pallet: N/A

PACKAGING

Per Bundle: 1 Each Per Carton: N/A

DRAWINGS SHOW ACTUAL DIMENSIONS



6 IN. ARCH TRIM

Function: Premade trim for arched, elliptical or circular windows, doors or other openings

Part Description: 6 in. Arch Trim

ACTUAL DIMENSIONS

Exposure: N/A Overlap: N/A

Pieces per square: N/A Length: Variable Width: 5.5 in. Height: Variable

Min. Thickness: 0.91 in.

CONSTRUCTION

Substrate: Strand LP® SmartSide®

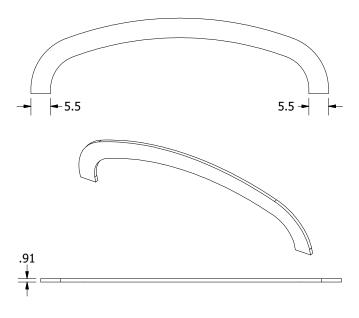
Finish: Diamond Kote®

Other: N/A WEIGHT

Per Piece: Variable 1.52 Lbs / Lineal Foot Per Bundle: N/A Per Pallet: N/A

PACKAGING

Per Bundle: 1 Each Per Carton: N/A



PRODUCTS: ARCH TRIM

SOLID COLORS	4 INCH	6 INCH
WHITE		
BISCUIT		
SAND		
OYSTER SHELL		
LIGHT GRAY		
CLAY		
PEWTER GREEN		
FRENCH GRAY		
PLATINUM		
TERRA BRONZE		
SEAL		
OLIVE		
PELICAN		
SMOKY ASH		
MOUNTAIN LAKE		
CINNABAR		
COFFEE		
CARIBOU		
MIDNIGHT		
GRAPHITE		
CLOVE		
BEIGE		
ONYX		
BEDROCK		
ELKHORN		
CANYON		
MAHOGANY		
GRIZZLY		
CHESTNUT		

4 IN. KEYSTONE

Function: Accent piece used with lineal trim on arched, circular windows, doors or other straight trim openings Part Description: 4 in. Keystone

ACTUAL DIMENSIONS

Exposure: N/A Overlap: N/A

Pieces per square: N/A

Length: N/A Width: 5.5 in. Height: 4.5 in.

Min. Thickness: 0.91 in.

CONSTRUCTION

Substrate: Strand LP® SmartSide®

Finish: Diamond Kote®

Other: N/A

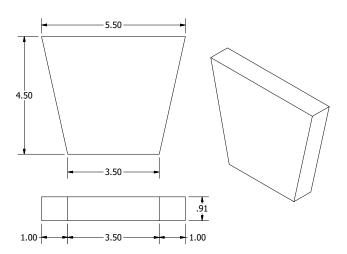
WEIGHT

Per Piece: 0.2 lbs. Per Bundle: 0.2 lbs. Per Pallet: N/A lbs.

PACKAGING

Per Bundle: 1 Each Per Carton: N/A

DRAWINGS SHOW ACTUAL DIMENSIONS



6 IN. KEYSTONE

Function: Accent piece used with lineal trim on arched, circular windows, doors or other straight trim openings Part Description: 6 in. Keystone

ACTUAL DIMENSIONS

Exposure: N/A Overlap: N/A

Pieces per square: N/A

Length: N/A Width: 7.5 in. Height: 6.5 in.

Min. Thickness: 0.91 in.

CONSTRUCTION

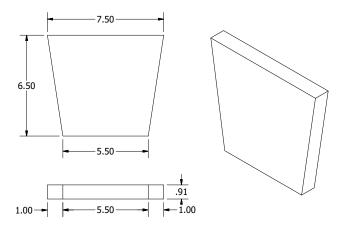
Substrate: Strand LP® SmartSide® Finish: Diamond Kote®

Other: N/A **WEIGHT**

Per Piece: 1 lbs. Per Bundle: 1 lbs. Per Pallet: N/A

PACKAGING

Per Bundle: 1 Each Per Carton: N/A



PRODUCTS: KEYSTONE

SOLID COLORS	4 INCH	6 INCH
WHITE		
BISCUIT		
SAND		
OYSTER SHELL		
LIGHT GRAY		
CLAY		
PEWTER GREEN		
FRENCH GRAY		
PLATINUM		
TERRA BRONZE		
SEAL		
OLIVE		
PELICAN		
SMOKY ASH		
MOUNTAIN LAKE		
CINNABAR		
COFFEE		
CARIBOU		
MIDNIGHT		
GRAPHITE		
CLOVE		
BEIGE		
ONYX		
BEDROCK		
ELKHORN		
CANYON		
MAHOGANY		
GRIZZLY		
CHESTNUT		

4X4 PRO-POST WRAP™

DRAWINGS SHOW ACTUAL DIMENSIONS

Function: Decorative wrap for use on porches and decks around structural and non-structural items

Part Description: Pro-Post Wrap 4X4 12 ft. LP Ced 4Pc+Glue Kit

ACTUAL DIMENSIONS

Exposure: N/A Overlap: N/A

Pieces per square: N/A Length: 144 in. Width: 5.075 in. Height: 5.075 in.

Min. Thickness: 0.53 in.

CONSTRUCTION

Substrate: Strand LP® SmartSide®

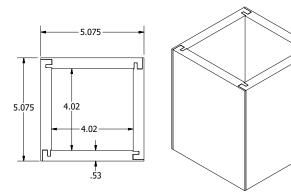
Finish: Diamond Kote® Other: Glue Kit Included

WEIGHT

Per Piece: N/A Per Bundle: 35 lbs. Per Pallet: 1050 lbs.

PACKAGING Per Bundle: 1

Per Pallet: 30



4X6 PRO-POST WRAP™

DRAWINGS SHOW ACTUAL DIMENSIONS

Function: Decorative wrap for use on porches and decks around structural and non-structural items Part Description: Pro-Post Wrap 4X6 12 ft. LP Ced 4Pc+Glue Kit

ACTUAL DIMENSIONS

Exposure: N/A Overlap: N/A

Pieces per square: N/A

Length: 144 in. Width: 7.075 in. Height: 5.075 in.

Min. Thickness: 0.53 in.

CONSTRUCTION

Substrate: Strand LP® SmartSide®

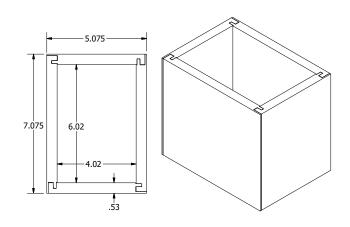
Finish: Diamond Kote® Other: Glue Kit Included

WEIGHT

Per Piece: N/A Per Bundle: 42 Per Pallet: 1134

PACKAGING Per Bundle: 1

Per Pallet: N/A



6X6 PRO-POST WRAP™

DRAWINGS SHOW ACTUAL DIMENSIONS

Function: Decorative wrap for use on porches and decks around structural and non-structural items Part Description: Pro-Post Wrap 6X6 12 ft. LP Ced 4Pc+Glue Kit

ACTUAL DIMENSIONS

Exposure: N/A Overlap: N/A

Pieces per square: N/A Length: 144 in. Width: 7.075 in.

Min. Thickness: 0.53 in.

Height: 7.075 in.

CONSTRUCTION

Substrate: Strand LP® SmartSide®

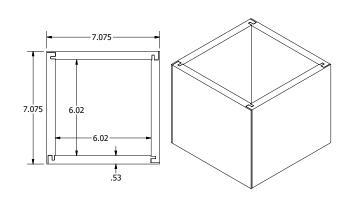
Finish: Diamond Kote® Other: Glue Kit Included

WEIGHT

Per Piece: N/A Per Bundle: 49 lbs. Per Pallet: 1176 lbs.

PACKAGING

Per Bundle: 1 Per Pallet: 24



46 | Diamond Kote® Product Guide

All sizes and product descriptions are listed as nominal dimensions. Refer to product drawings for actual dimensions.

PRODUCTS: PRO-POST WRAP™

SOLID COLORS	4X4	4X6	6X6
WHITE			
BISCUIT			
SAND			
OYSTER SHELL			
LIGHT GRAY			
CLAY			
PEWTER GREEN			
FRENCH GRAY			
PLATINUM			
TERRA BRONZE			
SEAL			
OLIVE			
PELICAN			
SMOKY ASH			
MOUNTAIN LAKE			
CINNABAR			
COFFEE			
CARIBOU			
MIDNIGHT			
GRAPHITE			
CLOVE			
BEIGE			
ONYX			
BEDROCK			
ELKHORN			
CANYON			
MAHOGANY			
GRIZZLY			
CHESTNUT			

6 IN. PLOWED FASCIA

Function: Textured fascia to complete soffit system, covers 4" sub-fascia

Part Description: Fascia 6 in. Plow 4/4 Smart Ced

ACTUAL DIMENSIONS

Exposure: N/A Overlap: N/A

Pieces per square: N/A Length: 192 in.

Width: 5.5 in. Height: N/A

Min. Thickness: 0.625 in.

CONSTRUCTION

Substrate: Strand LP® SmartSide® Finish: Diamond Kote®

Other: N/A

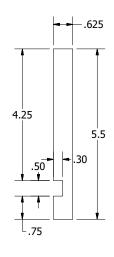
WEIGHT

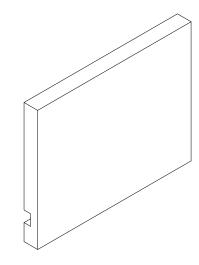
Per Piece: 16.66 Per Bundle: 33.32 Per Pallet: 1166

PACKAGING

Per Bundle: 2 Per Pallet: 70

DRAWINGS SHOW ACTUAL DIMENSIONS





8 IN. PLOWED FASCIA

Function: Textured fascia to complete soffit system, covers 6" sub-fascia

Part Description: Fascia 8 in. Plow 4/4 Smart Ced

ACTUAL DIMENSIONS

Exposure: N/A Overlap: N/A

Pieces per square: N/A

Length: 192 in. Width: 7.21 in. Height: N/A

Min. Thickness: 0.625 in.

CONSTRUCTION

Substrate: Strand LP® SmartSide® Finish: Diamond Kote®

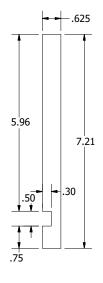
Other: N/A

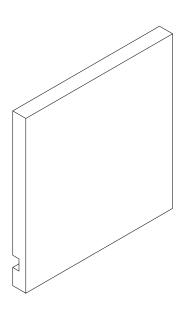
WEIGHT

Per Piece: 22 lbs. Per Bundle: 44 lbs. Per Pallet: 1320 lbs.

PACKAGING

Per Bundle: 2 Per Pallet: 60





PRODUCTS: PLOWED FASCIA

SOLID COLORS	6 INCH	8 INCH
WHITE		
BISCUIT		
SAND		
OYSTER SHELL		
LIGHT GRAY		
CLAY		
PEWTER GREEN		
FRENCH GRAY		
PLATINUM		
TERRA BRONZE		
SEAL		
OLIVE		
PELICAN		
SMOKY ASH		
MOUNTAIN LAKE		
CINNABAR		
COFFEE		
CARIBOU		
MIDNIGHT		
GRAPHITE		
CLOVE		
BEIGE		
ONYX		
BEDROCK		
ELKHORN		
CANYON		
MAHOGANY		
GRIZZLY		
CHESTNUT		

4X8 NO GROOVE SOFFIT

Function: Textured soffit panels for porches and large overhangs

Part Description: 4X8 3/8 in. Smart Soffit Ced No Groove

ACTUAL DIMENSIONS

Exposure: 47.875 in.

Overlap: N/A

Pieces per square: 3.125

in

Length: 96 in. Width: 47.875 in. Height: N/A

Min. Thickness: 0.315 in.

CONSTRUCTION

Substrate: Strand LP® SmartSide® Finish: Diamond Kote®

Other: N/A

WEIGHT

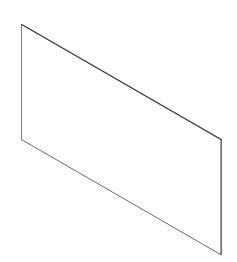
Per Piece: 41.78 lbs. Per Bundle: N/A Per Pallet: 1880.1lbs.

PACKAGING

Per Bundle: 1 Each Per Pallet: 45

47.875

.315



DRAWINGS SHOW ACTUAL DIMENSIONS

10 FT SOFFIT CHANNEL

Function: Channel provides cover and concealment of the required expansion gap on LP® SmartSide® Soffit Part Description: 1-1/2 in x 10 ft. WG Soffit Channel

ACTUAL DIMENSIONS

Exposure: 120 in. Overlap: N/A

Pieces per square: N/A

Length: 120 in. Width: 1.5 in. Height: N/A

Min. Thickness: 0.019 in.

CONSTRUCTION

Substrate: Aluminium Finish: Coordinating Color

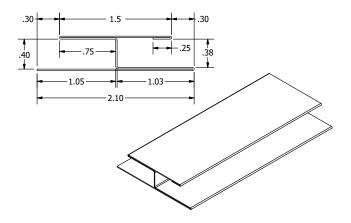
Matches Other: N/A

WEIGHT

Per Piece: 1.3 lbs. Per Carton: 13 lbs. Per Pallet: 820 lbs.

PACKAGING

Per Carton: 10 pcs Per Pallet: 630 pcs



PRODUCTS: NO GROOVE SOFFIT & 10 FT SOFFIT CHANNEL

	NO GROOVE SOF- FIT	SOFFIT CHANNEL
SOLID COLORS	4X8	10 FT
WHITE		
BISCUIT		
SAND		
OYSTER SHELL		
LIGHT GRAY		
CLAY		
PEWTER GREEN		
FRENCH GRAY		
PLATINUM		
TERRA BRONZE		
SEAL		
OLIVE		
PELICAN		
SMOKY ASH		
MOUNTAIN LAKE		
CINNABAR		
COFFEE		
CARIBOU		
MIDNIGHT		
GRAPHITE		
CLOVE		
BEIGE		
ONYX		
BEDROCK		
ELKHORN		
CANYON		
MAHOGANY		
GRIZZLY		
CHESTNUT		

NOT AVAILABLE PAINTED TEXTURE COORDINATING COLOR

12 IN. SOFFIT VENTED

Function: Soffit panel when venting is required

Part Description: 12X16 ft. 3/8 in. Smart Vented Soffit

ACTUAL DIMENSIONS

Exposure: N/A Overlap: N/A

Pieces per square: N/A Ventilation: 10 Net Free Air,

10 sq. In. / Lin. Ft. Length: 192 in. Width: 11.94 in. Height: N/A

Min. Thickness: 0.315 in.

CONSTRUCTION

Substrate: Strand LP® SmartSide®

Finish: Diamond Kote®

Other: N/A

WEIGHT

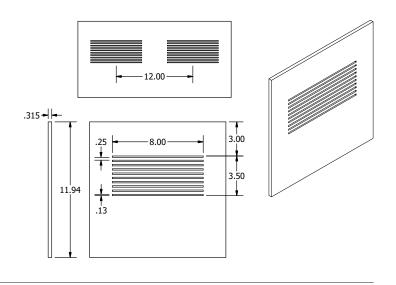
Per Piece: 22.05 lbs. Per Bundle: N/A Per Pallet: 1940.4 lbs.

PACKAGING

Per Bundle: 1 Each

Per Pallet: 88

DRAWINGS SHOW ACTUAL DIMENSIONS



16 IN. SOFFIT VENTED

Function: Soffit panel when venting is required

Part Description: 16X16 ft. 3/8 in. Smart Vented Soffit

ACTUAL DIMENSIONS

Exposure: N/A Overlap: N/A

Pieces per square: N/A

Ventilation: 10 Net Free Air, 10 sq. In. / Lin. Ft.

Length: 192 in. Width: 15.94 in. Height: N/A

Min. Thickness: 0.315 in.

CONSTRUCTION

Substrate: Strand LP® SmartSide®

Finish: Diamond Kote®

Other: N/A

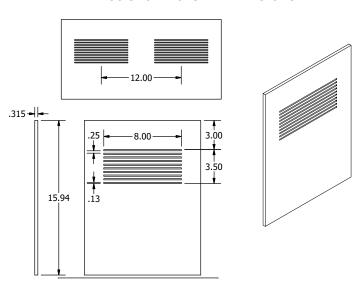
WFIGHT

Per Piece: 29.4 lbs. Per Bundle: N/A Per Pallet: 1940.4 lbs.

PACKAGING

Per Bundle: 1 Each Per Pallet: 66

DRAWINGS SHOW ACTUAL DIMENSIONS



24 IN. SOFFIT VENTED

Function: Soffit panel when venting is required

Part Description: 24X16 ft. 3/8 in. Smart Vented Soffit

ACTUAL DIMENSIONS

Exposure: N/A Overlap: N/A

Pieces per square: N/A Ventilation: 10 Net Free Air,

10 sq. In. / Lin. Ft. Length: 192 in. Width: 23.94 in. Height: N/A

Min. Thickness: 0.315 in.

CONSTRUCTION

Substrate: Strand LP® SmartSide®

Finish: Diamond Kote®

Other: N/A **WEIGHT**

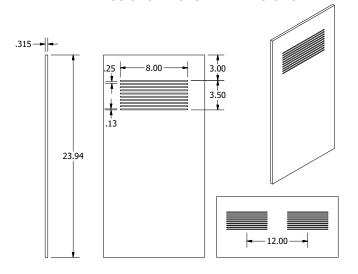
Per Piece: 42.73 lbs. Per Bundle: N/A

Per Pallet: 1880.12 lbs.

PACKAGING

Per Bundle: 1 Each Per Pallet: 44

DRAWINGS SHOW ACTUAL DIMENSIONS



52 | Diamond Kote® Product Guide

PRODUCTS: SOFFIT - VENTED

SOLID COLORS	12 INCH	16 INCH	24 INCH
WHITE			
BISCUIT			
SAND			
OYSTER SHELL			
LIGHT GRAY			
CLAY			
PEWTER GREEN			
FRENCH GRAY			
PLATINUM			
TERRA BRONZE			
SEAL			
OLIVE			
PELICAN			
SMOKY ASH			
MOUNTAIN LAKE			
CINNABAR			
COFFEE			
CARIBOU			
MIDNIGHT			
GRAPHITE			
CLOVE			
BEIGE			
ONYX			
BEDROCK			
ELKHORN			
CANYON			
MAHOGANY			
GRIZZLY			
CHESTNUT			

12 IN. SOFFIT SOLID

Function: Soffit panel when venting is not necessary

Part Description: 12X16 ft. 3/8 in. Smart Cedar Solid Soffit

ACTUAL DIMENSIONS

Exposure: N/A
Overlap: N/A

Pieces per square: N/A

Length: 192 in. Width: 11.94 in. Height: N/A

Min. Thickness: 0.315 in.

CONSTRUCTION

Substrate: Strand LP® SmartSide®

Finish: Diamond Kote® Other: N/A

WEIGHT

Per Piece: 23.38 lbs. Per Bundle: N/A

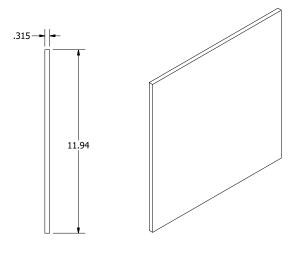
Per Pallet: 2057.44 lbs.

PACKAGING

Per Bundle: 1 Each

Per Pallet: 88

DRAWINGS SHOW ACTUAL DIMENSIONS



16 IN. SOFFIT SOLID

Function: Soffit panel when venting is not necessary

Part Description: 16X16 ft. 3/8 in. Smart Cedar Solid Soffit

ACTUAL DIMENSIONS

Exposure: N/A
Overlap: N/A

Pieces per square: N/A

Length: 192 in. Width: 15.94 in. Height: N/A

Min. Thickness: 0.315 in.

CONSTRUCTION

Substrate: Strand LP® SmartSide®

Finish: Diamond Kote®

Other: N/A

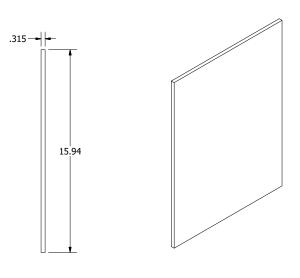
WEIGHT

Per Piece: 30.15 lbs. Per Bundle: N/A Per Pallet: 1989.9 lbs.

PACKAGING

Per Bundle: 1 Each Per Pallet: 66

DRAWINGS SHOW ACTUAL DIMENSIONS



24 IN. SOFFIT SOLID

Function: Soffit panel when venting is not necessary

Part Description: 24X16 ft. 3/8 in. Smart Cedar Solid Soffit

ACTUAL DIMENSIONS

Exposure: N/A
Overlap: N/A

Pieces per square: N/A

Length: 192 in. Width: 23.94 in. Height: N/A

Min. Thickness: 0.315 in.

CONSTRUCTION

Substrate: Strand LP® SmartSide®

Finish: Diamond Kote®

Other: N/A

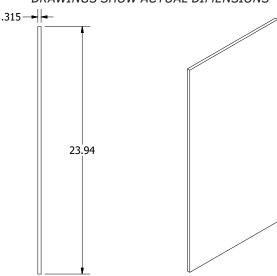
WEIGHT

Per Piece: 46.18 lbs. Per Bundle: N/A Per Pallet: 2031.92 lbs.

PACKAGING

Per Bundle: 1 Each Per Pallet: 44

DRAWINGS SHOW ACTUAL DIMENSIONS



54 | Diamond Kote® Product Guide

PRODUCTS: SOFFIT - SOLID

SOLID COLORS	12 INCH	16 INCH	24 INCH
WHITE			
BISCUIT			
SAND			
OYSTER SHELL			
LIGHT GRAY			
CLAY			
PEWTER GREEN			
FRENCH GRAY			
PLATINUM			
TERRA BRONZE			
SEAL			
OLIVE			
PELICAN			
SMOKY ASH			
MOUNTAIN LAKE			
CINNABAR			
COFFEE			
CARIBOU			
MIDNIGHT			
GRAPHITE			
CLOVE			
BEIGE			
ONYX			
BEDROCK			
ELKHORN			
CANYON			
MAHOGANY			
GRIZZLY			
CHESTNUT			

DIVERTER FLASHING

DRAWINGS SHOW ACTUAL DIMENSIONS

Function: Diverts roof water runoff away from siding to roof intersections

Part Description: Dryflekt Diverter Flash Poly 6X6X14.5

ACTUAL DIMENSIONS

Exposure: N/A
Overlap: N/A

Pieces per square: N/A Length: 14.5 in. Width: 6 in. Height: 6 in.

Min. Thickness: 0.125

CONSTRUCTION

Substrate: Thermoplastic

Polyolefin (TPO)

Finish: Through Molded

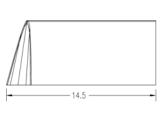
Color

WEIGHT

Per Piece: 0.56 lbs. Per Carton: 14 lbs. Per Pallet: N/A

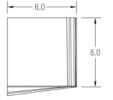
PACKAGING

Per Bundle: 1 Each Per Carton: 25









DRIP CAP

DRAWINGS SHOW ACTUAL DIMENSIONS

Function: Protects top edge of horizontal trims against water penetration

Part Description: 1 in.X10/0 Drip Cap Sm Alum

ACTUAL DIMENSIONS

Exposure: 0.31 in. Overlap: N/A

Pieces per square: N/A Length: 120 in.

Width: 1.00 in. Height: 1.84 in.

Min. Thickness: 0.019 in.

CONSTRUCTION

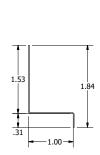
Substrate: Aluminium Finish: Coordinating color

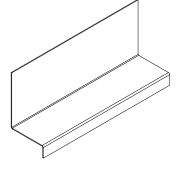
matches

WEIGHT

Per Piece: 0.70 lbs. Per Carton: 17.5 lbs. Per Pallet: 735 lbs.

PACKAGING
Per Carton: 25
Per Pallet: 1050





SPACER FLASHING

DRAWINGS SHOW ACTUAL DIMENSIONS

Function: Spacer used to keep siding and trim products the required distance away from roof lines or decking Part Description: 1 in.x2 in. 10 ft. Spacer Flash

ACTUAL DIMENSIONS

Exposure: 2 in. Overlap: N/A

Pieces per square: N/A

Length: 120 in. Width: 1 in. Height: 4 in.

Min. Thickness: 0.019 in.

CONSTRUCTION

Substrate: Woodgrain Embossed Aluminium Finish: Coordinating color

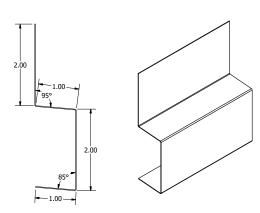
matches

WEIGHT

Per Piece: 1.10 lbs. Per Carton: 11 lbs. Per Pallet: N/A

PACKAGING

Per Carton: 10 Per Pallet: N/A



56 | Diamond Kote® Product Guide

All sizes and product descriptions are listed as nominal dimensions. Refer to product drawings for actual dimensions.

PRODUCTS: FLASHINGS

SOLID COLORS	DIVERTER	DRIP CAP	SPACER
WHITE			
BISCUIT			
SAND			
OYSTER SHELL			
LIGHT GRAY			
CLAY			
PEWTER GREEN			
FRENCH GRAY			
PLATINUM			
TERRA BRONZE			
SEAL			
OLIVE			
PELICAN			
SMOKY ASH			
MOUNTAIN LAKE			
CINNABAR			
COFFEE			
CARIBOU			
MIDNIGHT			
GRAPHITE			
CLOVE			
BEIGE			
ONYX			
BEDROCK			
ELKHORN			
CANYON			
MAHOGANY			
GRIZZLY			
CHESTNUT			



BRICK LEDGE FLASHING

Function: Flashing used above stone or brick sills when transitioning to a different cladding

Part Description: 2 in.x10 ft. Brick Ledge Flash

ACTUAL DIMENSIONS

Exposure: 2.38 in. Overlap: N/A

Pieces per square: N/A

Length: 120 in. Width: N/A Height: 2.12 in.

Min. Thickness: 0.019 in.

CONSTRUCTION

Substrate: Aluminium Finish: Coordinating color

matches

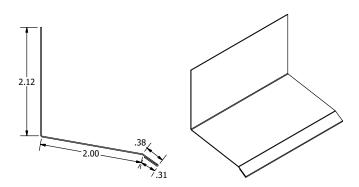
WEIGHT

Per Piece: 1.10 lbs. Per Carton: 11 lbs. Per Pallet: N/A

PACKAGING

Per Carton: 10 Per Pallet: N/A

DRAWINGS SHOW ACTUAL DIMENSIONS



Z-FLASH

Function: Protects top edge of horizontal panel joints against water penetration

Part Description: 7/16 in. X 10/0 Z Flash Sm Alum

ACTUAL DIMENSIONS

Exposure: 0.31 in. Overlap: N/A

Pieces per square: N/A Length: 120 in.

Width: 0.44 in. Height: 2.41 in.

Min. Thickness: 0.019 in.

CONSTRUCTION

Substrate: Aluminium Finish: Coordinating color

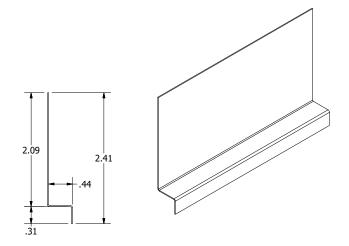
matches

WEIGHT

Per Piece: 0.70 lbs. Per Carton: 17.5 lbs. Per Pallet: 735 lbs.

PACKAGING

Per Carton: 25 Per Pallet: 1050



PRODUCTS: FLASHINGS

SOLID COLORS	BRICK LEDGE	Z-FLASH
WHITE		
BISCUIT		
SAND		
OYSTER SHELL		
LIGHT GRAY		
CLAY		
PEWTER GREEN		
FRENCH GRAY		
PLATINUM		
TERRA BRONZE		
SEAL		
OLIVE		
PELICAN		
SMOKY ASH		
MOUNTAIN LAKE		
CINNABAR		
COFFEE		
CARIBOU		
MIDNIGHT		
GRAPHITE		
CLOVE		
BEIGE		
ONYX		
BEDROCK		
ELKHORN		
CANYON		
MAHOGANY		
GRIZZLY		
CHESTNUT		

NOT AVAILABLE COLOR MATCH COORDINATING COLOR

J-CHANNEL

Function: Caps siding cuts in gable ends when F-Channel design does not allow for easy caulking

Part Description: 7/8 in. J Chan Smooth 10 ft.

ACTUAL DIMENSIONS

Exposure: 0.63 in. Overlap: N/A

Pieces per square: N/A Length: 120 in. Width: 0.88 in. Height: 1.38 in.

Min. Thickness: 0.019 in.

CONSTRUCTION

Substrate: Aluminium Finish: Coordinating color

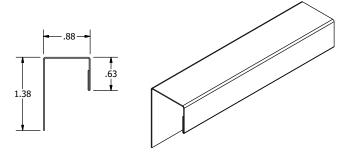
matches Other: N/A WEIGHT

Per Piece: 0.78 lbs. Per Carton: 19.5 lbs. Per Pallet: N/A

PACKAGING

Per Carton: 25 Per Pallet: 100





TRIM COIL

Function: For bending custom metal accessories on site

Part Description: 24x50 Smooth Trim Coil

ACTUAL DIMENSIONS

Exposure: N/A Overlap: N/A

Pieces per square: N/A

Length: 50 ft. Width: 24 in. Height: N/A

Min. Thickness: 0.019 in.

CONSTRUCTION

Substrate: Aluminium Finish: Coordinating color matches

...

WEIGHT

Per Piece: 25 lbs. Per Carton: 25 lbs. Per Pallet: 1200 lbs.

PACKAGING

Per Carton: 1 Per Pallet: 25



PRODUCTS: FLASHINGS

SOLID COLORS	J-CHANNEL	TRIM COIL
WHITE		QE 503
BISCUIT		QE 351
SAND		QE 177
OYSTER SHELL		QE 509
LIGHT GRAY		QE 361
CLAY		QE 354
PEWTER GREEN		QE 356
FRENCH GRAY		QE 407
PLATINUM		QE 357
TERRA BRONZE		QE 511
SEAL		QE 358
OLIVE		QE 767
PELICAN		QE 355
SMOKY ASH		QE 363
MOUNTAIN LAKE		QE 364
CINNABAR		QE 353
COFFEE		QE 507
CARIBOU		QE 508
MIDNIGHT		QE 657
GRAPHITE		QE 414
CLOVE		QE 656
BEIGE		QE 350
ONYX		QE 518
BEDROCK		QE 363
ELKHORN		QE 507
CANYON		QE 655
MAHOGANY		
GRIZZLY		QE 655
CHESTNUT		



UNIVERSAL RIGIDMOUNT™

Function: Designed for mounting exterior lighting; intake/exhaust vents

Part Description: RigidMount Universal

ACTUAL DIMENSIONS

Exposure: N/A Overlap: N/A

Pieces per square: N/A

Length: N/A Width: 8.25 in. Height: 10.31 in.

Min. Thickness: 1.125 in.

CONSTRUCTION

Substrate: Strand LP® SmartSide®

Finish: Diamond Kote® Other: ABS Back Plate

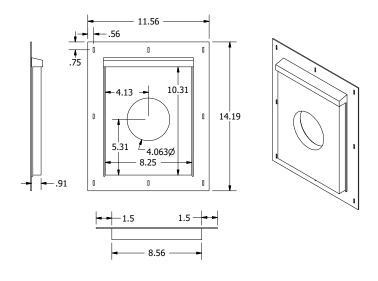
WEIGHT

Per Piece: 2.33 lbs. Per Carton: 23.33 lbs. Per Pallet: N/A

PACKAGING

Per Carton: 10 Per Pallet: N/A

DRAWINGS SHOW ACTUAL DIMENSIONS



BLANK UNIVERSAL RIGIDMOUNT™

Function: Multi-purpose mounting surface; field modify as needs require

Part Description: RigidMount Universal Blank

ACTUAL DIMENSIONS

Exposure: N/A
Overlap: N/A

Pieces per square: N/A

Length: N/A Width: 8.25 in. Height: 10.313 in. Min. Thickness: 1.125 in.

CONSTRUCTION

Substrate: Strand LP® SmartSide® Finish: Diamond Kote®

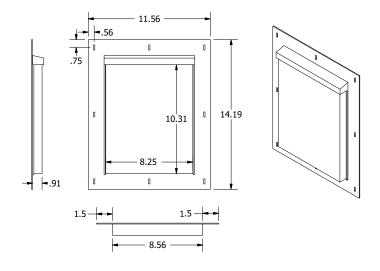
Other: ABS Back Plate

WEIGHT

Per Piece: 2.5 lbs. Per Carton: 25 lbs. Per Pallet: N/A

PACKAGING

Per Carton: 10 Per Pallet: N/A



PRODUCTS: RIGIDMOUNT™ BLOCKS

SOLID COLORS	UNIVERSAL	BLANK UNIVERSAL
WHITE		
BISCUIT		
SAND		
OYSTER SHELL		
LIGHT GRAY		
CLAY		
PEWTER GREEN		
FRENCH GRAY		
PLATINUM		
TERRA BRONZE		
SEAL		
OLIVE		
PELICAN		
SMOKY ASH		
MOUNTAIN LAKE		
CINNABAR		
COFFEE		
CARIBOU		
MIDNIGHT		
GRAPHITE		
CLOVE		
BEIGE		
ONYX		
BEDROCK		
ELKHORN		
CANYON		
MAHOGANY		
GRIZZLY		
CHESTNUT		

UL ELECTRICAL RIGIDMOUNT™

Function: Built in drip cap; hidden fastener nailing flange; woodgrain parallel to grain on adjacent siding

Part Description: RigidMount UL Electrical

ACTUAL DIMENSIONS

Exposure: N/A Overlap: N/A

Pieces per square: N/A

Length: N/A Width: 5.94 in. Height: 6.94 in.

Min. Thickness: 1.45 in.

CONSTRUCTION

Substrate: Strand LP® SmartSide® Finish: Diamond Kote®

Other: ABS Back Plate

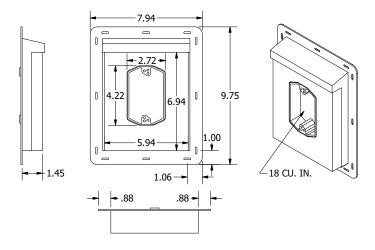
WEIGHT

Per Piece: 1.4 lbs. Per Carton: 14 lbs. Per Pallet: N/A

PACKAGING

Per Carton: 10 Per Pallet: N/A

DRAWINGS SHOW ACTUAL DIMENSIONS



RECEPTACLE RIGIDMOUNT™

Function: For mounting outlets in remodel situations

Part Description: RigidMount Receptacle

ACTUAL DIMENSIONS

Exposure: N/A Overlap: N/A

Pieces per square: N/A

Length: N/A Width: 5.88 in. Height: 7.69 in.

Min. Thickness: 1.125 in.

CONSTRUCTION

Substrate: Strand LP® SmartSide®

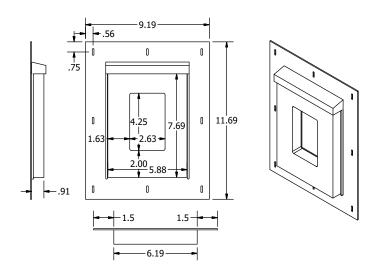
Finish: Diamond Kote® Other: ABS Back Plate

WEIGHT

Per Piece: 1.45 lbs. Per Carton: 14.5 lbs. Per Pallet: N/A

PACKAGING

Per Carton: 10 Per Pallet: N/A



PRODUCTS: RIGIDMOUNT™ BLOCKS

SOLID COLORS	ELECTRICAL	RECEPTACLE
WHITE		
BISCUIT		
SAND		
OYSTER SHELL		
LIGHT GRAY		
CLAY		
PEWTER GREEN		
FRENCH GRAY		
PLATINUM		
TERRA BRONZE		
SEAL		
OLIVE		
PELICAN		
SMOKY ASH		
MOUNTAIN LAKE		
CINNABAR		
COFFEE		
CARIBOU		
MIDNIGHT		
GRAPHITE		
CLOVE		
BEIGE		
ONYX		
BEDROCK		
ELKHORN		
CANYON		
MAHOGANY		
GRIZZLY		
CHESTNUT		

OVERSIZED RIGIDMOUNT™

Function: Designed for mounting large exterior lighting; intake/exhaust vents

Part Description: RigidMount Oversize

ACTUAL DIMENSIONS

Exposure: N/A Overlap: N/A

Pieces per square: N/A

Length: N/A Width: 8.25 in. Height: 14.3 in.

Min. Thickness: 1.125 in.

CONSTRUCTION

Substrate: Strand LP® SmartSide®

Finish: Diamond Kote® Other: ABS Back Plate

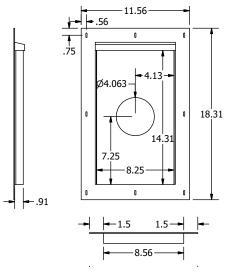
WEIGHT

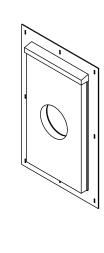
Per Piece: 3.33 lbs. Per Carton: 33.3 lbs. Per Pallet: N/A

PACKAGING

Per Carton: 10 Per Pallet: N/A

DRAWINGS SHOW ACTUAL DIMENSIONS





SPLIT RIGIDMOUNT™

Function: Split design for installation around water, gas, data/network boxes, and electrical conduits Part Description: RigidMount Split Block

ACTUAL DIMENSIONS

Exposure: N/A Overlap: N/A

Pieces per square: N/A

Length: N/A Width: 5.88 in. Height: 7.69 in.

Min. Thickness: 1.125 in.

CONSTRUCTION

Substrate: Strand LP® SmartSide® Finish: Diamond Kote®

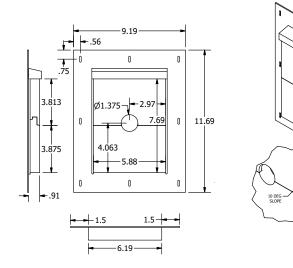
Other: ABS Back Plate

WEIGHT

Per Piece: 1.53 lbs. Per Carton: 15.3 lbs. Per Pallet: N/A

PACKAGING

Per Carton: 10 Per Pallet: N/A



PRODUCTS: RIGIDMOUNT™ BLOCKS

SOLID COLORS	OVERSIZED	SPLIT
WHITE		
BISCUIT		
SAND		
OYSTER SHELL		
LIGHT GRAY		
CLAY		
PEWTER GREEN		
FRENCH GRAY		
PLATINUM		
TERRA BRONZE		
SEAL		
OLIVE		
PELICAN		
SMOKY ASH		
MOUNTAIN LAKE		
CINNABAR		
COFFEE		
CARIBOU		
MIDNIGHT		
GRAPHITE		
CLOVE		
BEIGE		
ONYX		
BEDROCK		
ELKHORN		
CANYON		
MAHOGANY		
GRIZZLY		
CHESTNUT		

PERSONALIZED RIGIDMOUNT™

Function: Displays black or white personalized address numbers/letters. Limit of 5 characters.

Part Description: RigidMount Personalized

ACTUAL DIMENSIONS

Exposure: N/A Overlap: N/A

Pieces per square: N/A

Length: N/A Width: 15.88 in. Height: 8.8 in.

Min. Thickness: 1.125 in.

CONSTRUCTION

Substrate: Strand LP® SmartSide® Finish: Diamond Kote®

Other: ABS Back Plate

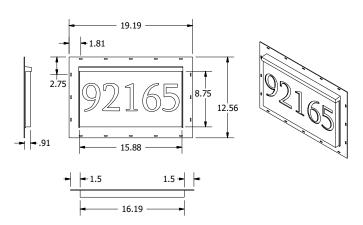
WEIGHT

Per Piece: 3.33 lbs. Per Carton: 33.3 lbs. Per Pallet: N/A

PACKAGING

Per Carton: 10 Per Pallet: N/A

DRAWINGS SHOW ACTUAL DIMENSIONS



BLANK HORIZONTAL RIGIDMOUNT™

Function: Designed to allowing for easy pass through for HVAC piping or any mix of wall utilities.

Part Description: RigidMount Blank Horizontal

ACTUAL DIMENSIONS

Exposure: N/A Overlap: N/A

Pieces per square: N/A

Length: N/A Width: 15.88 in. Height: 8.8 in.

Min. Thickness: 1.125 in.

CONSTRUCTION

Substrate: Strand LP® SmartSide®

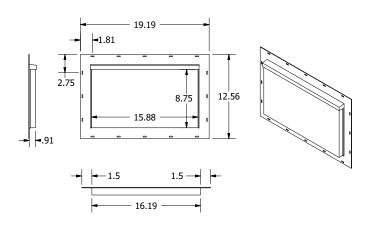
Finish: Diamond Kote® Other: ABS Back Plate

WEIGHT

Per Piece: 3.33 lbs. Per Carton: 33.3 lbs. Per Pallet: N/A

PACKAGING

Per Carton: 10 Per Pallet: N/A



PRODUCTS: RIGIDMOUNT™ BLOCKS

SOLID COLORS	PERSONALIZED	BLANK HORIZONTAL
WHITE		
BISCUIT		
SAND		
OYSTER SHELL		
LIGHT GRAY		
CLAY		
PEWTER GREEN		
FRENCH GRAY		
PLATINUM		
TERRA BRONZE		
SEAL		
OLIVE		
PELICAN		
SMOKY ASH		
MOUNTAIN LAKE		
CINNABAR		
COFFEE		
CARIBOU		
MIDNIGHT		
GRAPHITE		
CLOVE		
BEIGE		
ONYX		
BEDROCK		
ELKHORN		
CANYON		
MAHOGANY		
GRIZZLY		
CHESTNUT		

5 IN. H-MOLDING

DRAWINGS SHOW ACTUAL DIMENSIONS

Function: H-Moldings provide cover and concealment of the required expansion gap

Part Description: 5 in. H-Molding WG 6X3/8 LP

ACTUAL DIMENSIONS

Exposure: 4.94 in. Overlap: N/A

Pieces per square: 15.6 (Long wall - no openings)

Length: 4.94 in. Width: 0.48 in. Height: N/A

Min. Thickness: 0.019 in.

CONSTRUCTION

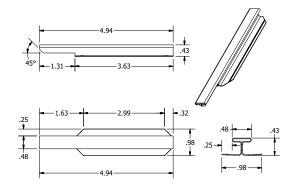
Substrate: Aluminium Finish: Diamond Kote®

Other: N/A
WEIGHT

Per Piece: 0.022 lbs. Per Bag: 0.55 lbs. Per Pallet: N/A

PACKAGING

Per Bag: 25 Per Box: 100



7 IN. H-MOLDING

DRAWINGS SHOW ACTUAL DIMENSIONS

Function: H-Moldings provide cover and concealment of the required expansion gap

Part Description: 7 in. H-Molding WG 8X3/8 LP

ACTUAL DIMENSIONS

Exposure: 6.94 in. Overlap: N/A

Pieces per square: 10.8 (Long wall - no openings)

Length: 6.94 in. Width: 0.48 in. Height: N/A

Min. Thickness: 0.019 in.

CONSTRUCTION

Substrate: Aluminium Finish: Diamond Kote®

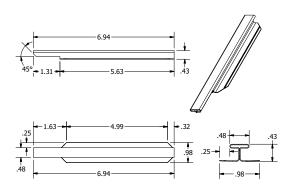
Other: N/A

WEIGHT

Per Piece: 0.03 lbs. Per Bag: 0.75 lbs. Per Pallet: N/A

PACKAGING

Per Bag: 25 Per Box: 100



11 IN. H-MOLDING

DRAWINGS SHOW ACTUAL DIMENSIONS

Function: H-Moldings provide cover and concealment of the required expansion gap

Part Description: 11 in. H-Molding WG 12X3/8 LP

ACTUAL DIMENSIONS

Exposure: 10.94 in. Overlap: N/A

Pieces per square: 7.2 (Long wall - no openings)

Length: 10.94 in. Width: 0.48 in. Height: N/A

Min. Thickness: 0.019 in.

CONSTRUCTION

Substrate: Aluminium Finish: Diamond Kote®

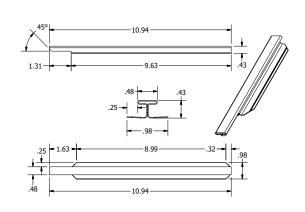
Other: N/A

WEIGHT

Per Piece: 0.04 lbs. Per Bag: 1 lbs. Per Pallet: N/A

PACKAGING

Per Bag: 25 Per Box: 100



70 | Diamond Kote® Product Guide

PRODUCTS: H-MOLDING

SOLID COLORS	5 INCH	7 INCH	11 INCH
WHITE			
BISCUIT			
SAND			
OYSTER SHELL			
LIGHT GRAY			
CLAY			
PEWTER GREEN			
FRENCH GRAY			
PLATINUM			
TERRA BRONZE			
SEAL			
OLIVE			
PELICAN			
SMOKY ASH			
MOUNTAIN LAKE			
CINNABAR			
COFFEE			
CARIBOU			
MIDNIGHT			
GRAPHITE			
CLOVE			
BEIGE			
ONYX			
BEDROCK			
ELKHORN			
CANYON			
MAHOGANY			
GRIZZLY			
CHESTNUT			

METAL STARTER STRIP

Function: Used to start first course of Lap Siding, RigidStack and Straight Edge RigidShakes.

Part Description: Starter Steel 2-1/2 10/0 Galv 25/Ct

ACTUAL DIMENSIONS

Exposure: N/A
Overlap: N/A

Pieces per square: N/A Length: 120 in. Width: N/A Height: 2.5 in.

Min. Thickness: 0.013 in.

CONSTRUCTION

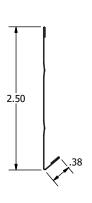
Substrate: Steel Finish: Galvanized

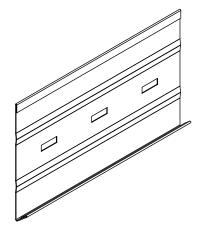
Other: N/A
WEIGHT

Per Piece: 1.4 lbs. Per Carton: 35 lbs. Per Pallet: 2520 lbs.

PACKAGING
Per Carton: 25
Per Pallet: 1800

DRAWINGS SHOW ACTUAL DIMENSIONS





8 IN. STARTER BOARD

Function: Transition piece between the ground and the first course of siding for installation requirements Part Description: Starter 1X8-16 Certatrim

ACTUAL DIMENSIONS

Exposure: 5.81 in.

Overlap: 1.125 in.
Pieces per square: N/A
Length: 192 in.
Width: 7.25 in.
Height: N/A

Min. Thickness: 0.75 in.

CONSTRUCTION

Substrate: PVC

Finish: Diamond Kote®

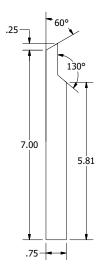
Other: N/A

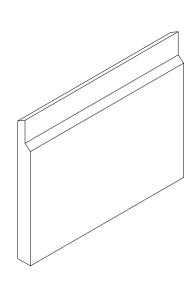
WEIGHT

Per Piece: 23.61 lbs. Per Bundle: 47.22 lbs. Per Pallet: 1699.92 lbs.

PACKAGING

Per Bundle: 2 Per Pallet: 72





PRODUCTS: STARTER OPTIONS

SOLID COLORS	METAL STARTER	STARTER BOARD
WHITE		
BISCUIT		
SAND		
OYSTER SHELL		
LIGHT GRAY		
CLAY		
PEWTER GREEN		
FRENCH GRAY		
PLATINUM		
TERRA BRONZE		
SEAL		
OLIVE		
PELICAN		
SMOKY ASH		
MOUNTAIN LAKE		
CINNABAR		
COFFEE		
CARIBOU		
MIDNIGHT		
GRAPHITE		
CLOVE		
BEIGE		
ONYX		
BEDROCK		
ELKHORN		
CANYON		
MAHOGANY		
GRIZZLY		
CHESTNUT		

1-3/4 IN. RING SHANK HAND DRIVE

DRAWINGS SHOW ACTUAL DIMENSIONS

Function: Recommended for hand fastening of Nail Fin Corners and Nail Fin Trim

Part Description: 1-3/4 in. DK Nail RS 5# Box R-104A

ACTUAL DIMENSIONS

Drive Type: Hand Shank Design: Ring Tensile Strength: N/A Shear Strength: N/A Length: 1.72 in. Head: 0.375 in. Gauge: 0.120 in.

CONSTRUCTION

Substrate: Steel Finish: Stormguard® Double Hot-Dip Galvanized ASTM A153 Compliant

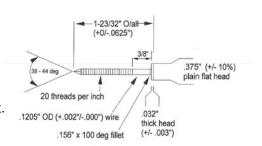
WEIGHT

Per Pound: 156 lbs. Per Box: 5# lbs. Per Carton: 30 lbs. Per Pallet: N/A

PACKAGING

Per Box: 780

Per Carton: 6 Bx./ Ct.



DRAWINGS SHOW ACTUAL DIMENSIONS

2-1/2 IN. PAINTED NAILS

Function: Recommended for face nailing pre-finished LP® SmartSide®

Part Description: 2-1/2 in. 5# 8D DK Nails

ACTUAL DIMENSIONS

Drive Type: Hand Shank Design: Plain Tensile Strength: N/A Shear Strength: N/A Length: 2.47 in. - 8D Head: 0.281 in. Gauge: 0.113 in.

CONSTRUCTION

Substrate: Steel Finish: Dip painted to match Siding Colors and Stormguard® Double Hot-Dip Galvanized Astm A153

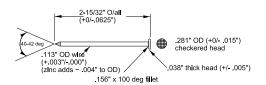
Compliant

WEIGHT

Per Pound: 123 lbs. Per Box: 5# lbs. Per Carton: 30 lbs. Per Pallet: N/A

PACKAGING

Per Box: 615 Per Carton: 3690



DRAWINGS SHOW ACTUAL DIMENSIONS

CORTEX SCREW & PLUGS FOR PVC

Function: For the installation of Starter Board

Part Description: Cortex White WG 50/250/750 Lf/Bx Screw & Plug

ACTUAL DIMENSIONS

Drive Type: #20 Torx® ttap® Shank Design: Dual Lead 12 Threads/

Inch

Tensile Strength: 1,694

Lbf

Shear Strength: 1,861

Lbf

Length: 2 in. Shank Size: #9

CONSTRUCTION

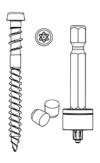
Substrate: Carbon Steel Other: PVC Plug

WEIGHT

Per Pound: N/A
Per Box: 4.033 lbs.
Per Carton: 24.19 lbs.
Per Pallet: N/A

PACKAGING

Per Box: 375 Screws/400 Plug Per Carton: 6 Bx./ Ct.



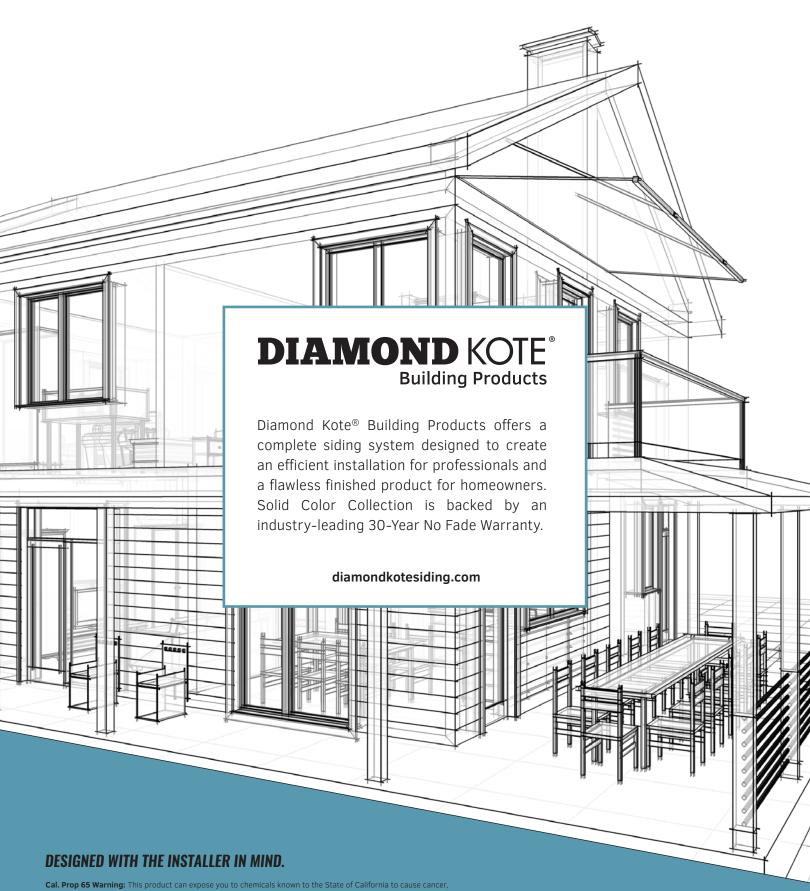
74 | Diamond Kote® Product Guide

All sizes and product descriptions are listed as nominal dimensions. Refer to product drawings for actual dimensions.

PRODUCTS: FASTENERS

	RING SHANK	PAINTED NAILS	CORTEX SCREWS
SOLID COLORS	1-3/4	2-1/2	N/A
WHITE			
BISCUIT			
SAND			
OYSTER SHELL			
LIGHT GRAY			
CLAY			
PEWTER GREEN			
FRENCH GRAY			
PLATINUM			
TERRA BRONZE			
SEAL			
OLIVE			
PELICAN			
SMOKY ASH			
MOUNTAIN LAKE			
CINNABAR			
COFFEE			
CARIBOU			
MIDNIGHT			
GRAPHITE			
CLOVE			
BEIGE			
ONYX			
BEDROCK			
ELKHORN			
CANYON			
MAHOGANY			
GRIZZLY			
CHESTNUT			





Cal. Prop 65 Warning: This product can expose you to chemicals known to the State of California to cause cancer, birth defects or other reproductive harm. For more information go to www.P65Warnings.ca.gov

Specifications subject to change without notice.